# PHYSICS

# FOR GLOBAL SCIENTISTS AND ENGINEERS



## VOLUME 2

2ND EDITION

This is an electronic version of the print textbook. Due to electronic rights restrictions, some third party content may be suppressed. Editorial review has deemed that any suppressed content does not materially affect the overall learning experience. The publisher reserves the right to remove content from this title at any time if subsequent rights restrictions require it. For valuable information on pricing, previous editions, changes to current editions, and alternate formats, please visit <a href="www.cengage.com/highered">www.cengage.com/highered</a> to search by ISBN, author, title, or keyword for materials in your areas of interest.

Important notice: Media content referenced within the product description or the product text may not be available in the eBook version.

#### Some physical constants

Quantity	Symbol	Value <sup>a</sup>
Atomic mass unit	u	$1.660538782(83) \times 10^{-27}\mathrm{kg}$
		931.494 028 (23) MeV/c <sup>2</sup>
Avogadro's number	$N_{\scriptscriptstyle  m A}$	$6.022\ 141\ 79\ (30)  imes 10^{23}\ { m particles/mol}$
Bohr magneton	$\mu_{_{\rm B}} = \frac{e\hbar}{2m_{_{\rm c}}}$	$9.27400915(23) \times 10^{-24}\text{J/T}$
Bohr radius	$a_{\scriptscriptstyle 0} = \frac{\hbar^2}{m_{\scriptscriptstyle e} e^2 k_{\scriptscriptstyle e}}$	$5.2917720859(36) \times 10^{-11}\mathrm{m}$
Boltzmann's constant	$k_{_{\mathrm{B}}} = \frac{R}{N_{_{\mathrm{A}}}}$	$1.380\ 650\ 4\ (24)  imes 10^{-23}\ { m J/K}$
Compton wavelength	$\lambda_{\rm C} = \frac{h}{m_{\rm e}c}$	$2.426\ 310\ 217\ 5\ (33) \times 10^{-12}\ m$
Coulomb constant	$k_{_{\mathrm{e}}}=rac{1}{4\pi\epsilon_{_{0}}}$	$8.987\ 551\ 788\ldots \times 10^9\ N^{\bullet}m^2/C^2\ (exact)$
Deuteron mass	$m_{ m d}$	$3.34358320(17)\times 10^{-27}\mathrm{kg}$ $2.013553212724(78)\mathrm{u}$
Electron mass	$m_{_{ m e}}$	9.109 382 15 (45) $\times$ 10 <sup>-31</sup> kg 5.485 799 094 3 (23) $\times$ 10 <sup>-4</sup> u 0.510 998 910 (13) MeV/ $c^2$
Electron volt	eV	$1.602\ 176\ 487\ (40) \times 10^{-19}\ \mathrm{J}$
Elementary charge	e	$1.602\ 176\ 487\ (40) \times 10^{-19}\ { m C}$
Gas constant	R	8.314 472 (15) J/mol•K
Gravitational constant	G	$6.674~28~(67) \times 10^{-11}~N^{\bullet}m^2/kg^2$
Neutron mass	$m_{\mathrm{n}}$	$1.674 927 211 (84) \times 10^{-27} \text{ kg}$ 1.008 664 915 97 (43)  u $939.565 346 (23) \text{ MeV/}c^2$
Nuclear magneton	$\mu_{_{\mathrm{n}}} = \frac{e\hbar}{2m_{_{\mathrm{p}}}}$	$5.05078324(13) \times 10^{-27}\text{J/T}$
Permeability of free space	$\mu_{_0}$	$4\pi \times 10^{-7} \mathrm{T}^{\bullet}\mathrm{m/A}$ (exact)
Permittivity of free space	$oldsymbol{\epsilon}_{_0} = rac{1}{oldsymbol{\mu}_{_0}c^2}$	8.854 187 817 $\times$ 10 <sup>-12</sup> $C^2/N \cdot m^2$ (exact)
Planck's constant	h	$6.62606896(33)  imes 10^{-34}\mathrm{J}  {}^{ullet} \mathrm{s}$
	$\hbar = \frac{h}{2\pi}$	$1.054571628(53) \times 10^{-34}\text{J} \cdot \text{s}$
Proton mass	$m_{_{ m p}}$	$1.672\ 621\ 637\ (83) \times 10^{-27}\ \mathrm{kg}$ $1.007\ 276\ 466\ 77\ (10)\ \mathrm{u}$ $938.272\ 013\ (23)\ \mathrm{MeV}/c^2$
Rydberg constant	$R_{_{ m H}}$	$1.097~373~156~852~7~(73) \times 10^7~m^{-1}$
Speed of light in vacuum	С	$2.997\ 924\ 58\ \times 10^8\ m/s\ (exact)$

Note: These constants are the values recommended in 2006 by CODATA, based on a least-squares adjustment of data from different measurements. For a more complete list, see P. J. Mohr, B. N. Taylor, and D. B. Newell, CODATA Recommended Values of the Fundamental Physical Constants: 2006. Rev. Mod. Phys. 80(2), 633–730, 2008.

<sup>a</sup>The numbers in parentheses for the values represent the uncertainties of the last two digits.

#### Solar system data

Body	Mass (kg)	Mean radius (m)	Period (s)	Mean distance from the Sun (m)
Mercury	$3.30 \times 10^{23}$	$2.44 \times 10^{6}$	$7.60 \times 10^{6}$	$5.79 \times 10^{10}$
Venus	$4.87 \times 10^{24}$	$6.05  imes 10^6$	$1.94 \times 10^{7}$	$1.08 \times 10^{11}$
Earth	$5.97 \times 10^{24}$	$6.37 \times 10^{6}$	$3.156 \times 10^{7}$	$1.496 \times 10^{11}$
Mars	$6.42 \times 10^{23}$	$3.39  imes 10^6$	$5.94 \times 10^{7}$	$2.28 \times 10^{11}$
Jupiter	$1.90 \times 10^{27}$	$6.99 \times 10^{7}$	$3.74 \times 10^{8}$	$7.78 \times 10^{11}$
Saturn	$5.68 \times 10^{26}$	$5.82 \times 10^{7}$	$9.29 \times 10^{8}$	$1.43 \times 10^{12}$
Uranus	$8.68 \times 10^{25}$	$2.54 \times 10^7$	$2.65 \times 10^{9}$	$2.87 \times 10^{12}$
Neptune	$1.02 \times 10^{26}$	$2.46 \times 10^{7}$	$5.18 \times 10^{9}$	$4.50 \times 10^{12}$
Plutoª	$1.25 \times 10^{22}$	$1.20  imes 10^6$	$7.82 \times 10^{9}$	$5.91 \times 10^{12}$
Moon	$7.35 \times 10^{22}$	$1.74 \times 10^{6}$	_	_
Sun	$1.989 \times 10^{30}$	$6.96 \times 10^{8}$	_	_

<sup>&</sup>lt;sup>a</sup>In August 2006, the International Astronomical Union adopted a definition of a planet that separates Pluto from the other eight planets. Pluto is now defined as a 'dwarf planet' (like the asteroid Ceres).

#### Physical data often used

Average Earth–Moon distance	$3.84\times10^8m$
Average Earth–Sun distance	$1.496\times10^{\scriptscriptstyle11}\mathrm{m}$
Average radius of the Earth	$6.37 \times 10^6  \mathrm{m}$
Density of air (20°C and 1 atm)	$1.20\ kg/m^3$
Density of air (0°C and 1 atm)	$1.29~\mathrm{kg/m^3}$
Density of water (20°C and 1 atm)	$1.00\times 10^3kg/m^3$
Free-fall acceleration	9.80 m/s <sup>2</sup>
Mass of the Earth	$5.97\times10^{24}kg$
Mass of the Moon	$7.35\times10^{22}kg$
Mass of the Sun	$1.99\times10^{\scriptscriptstyle 30}\text{kg}$
Standard atmospheric pressure	$1.013  imes 10^5  \mathrm{Pa}$
<i>Note:</i> These values are the ones used in the text.	

#### Some prefixes for powers of ten

Power	Prefix	Abbreviation	Power	Prefix	Abbreviation
10-24	yocto	у	101	deka	da
$10^{-21}$	zepto	z	$10^{2}$	hecto	h
$10^{-18}$	atto	a	10 <sup>3</sup>	kilo	k
$10^{-15}$	femto	f	106	mega	M
$10^{-12}$	pico	p	109	giga	G
$10^{-9}$	nano	n	1012	tera	T
$10^{-6}$	micro	$\mu$	10 <sup>15</sup>	peta	P
$10^{-3}$	milli	M	10 <sup>18</sup>	exa	E
$10^{-2}$	centi	С	$10^{21}$	zetta	Z
$10^{-1}$	deci	d	10 <sup>24</sup>	yotta	Y



# PHYSICS

## FOR GLOBAL SCIENTISTS AND ENGINEERS



## VOLUME 2

2ND EDITION



Physics for global scientists and engineers, Volume 2

2nd Edition

Raymond A Serway

John W Jewett

**Kate Wilson** 

Anna Wilson

**Wayne Rowlands** 

Publishing manager: Dorothy Chiu Senior publishing editor: Fiona Hammond

Senior project editor: Nathan Katz Developmental editor: Lydia Crisp

Cover design: Chris Starr Text design: Norma Van Rees Editor: Stephanie Ayres

Permissions/Photo researcher: Helen Mammides

Indexer: Russell Brooks
Art direction: Olga Lavecchia
Cover: Getty Images/Tim Platt
Typeset by MPS Limited

Any URLs contained in this publication were checked for currency during the production process. Note, however, that the publisher cannot vouch for the ongoing currency of URLs.

First local edition published in 2013

[Adapted from *Physics for scientists and engineers* (8th edition), by Raymond A Serway and John W Jewitt, Jr, published by Brooks/Cole Cengage Learning, 2010]

Second edition published in 2017

[Adapted from *Physics for scientists and engineers* (9th edition), by Raymond A Serway and John W Jewitt, Jr, published by Brooks/Cole Cengage Learning, 2014]

© 2017 Cengage Learning Australia Pty Limited

#### **Copyright Notice**

This Work is copyright. No part of this Work may be reproduced, stored in a retrieval system, or transmitted in any form or by any means without prior written permission of the Publisher. Except as permitted under the Copyright Act 1968, for example any fair dealing for the purposes of private study, research, criticism or review, subject to certain limitations. These limitations include: Restricting the copying to a maximum of one chapter or 10% of this book, whichever is greater; providing an appropriate notice and warning with the copies of the Work disseminated; taking all reasonable steps to limit access to these copies to people authorised to receive these copies; ensuring you hold the appropriate Licences issued by the Copyright Agency Limited ("CAL"), supply a remuneration notice to CAL and pay any required fees. For details of CAL licences and remuneration notices please contact CAL at Level 15, 233 Castlereagh Street, Sydney NSW 2000, Tel: (02) 9394 7600, Fax: (02) 9394 7601

Email: info@copyright.com.au Website: www.copyright.com.au

For product information and technology assistance,

in Australia call **1300 790 853**; in New Zealand call **0800 449 725** 

For permission to use material from this text or product, please email aust.permissions@cengage.com

#### National Library of Australia Cataloguing-in-Publication Data

Creator: Serway, Raymond A., author.

Title: Physics for global scientists and engineers. Volume 2 / Raymond A Serway, John W Jewitt, Kate Wilson, Anna Wilson, Wayne Rowlands.

Edition: 2nd edition.

ISBN: 9780170355520 (paperback)

Notes: Includes index.

Subjects: Physics--Textbooks. Physics--Study and teaching.

Other Creators/Contributors: Jewett, John W., author. Wilson, Kate, author.

Wilson, Anna, author. Rowlands, Wayne, author.

Dewey Number: 530

#### **Cengage Learning Australia**

Level 7, 80 Dorcas Street South Melbourne, Victoria Australia 3205

#### Cengage Learning New Zealand

Unit 4B Rosedale Office Park 331 Rosedale Road, Albany, North Shore 0632, NZ

For learning solutions, visit cengage.com.au

Printed in China by China Translation & Printing Services. 1 2 3 4 5 6 7 20 19 18 17 16



### **Brief contents**



#### PART 1 Mechanics 01

- 1 Physics and measurement 02
- 2 Motion in one dimension 20
- **3** Motion in two dimensions 53
- 4 Forces and Newton's laws 83
- 5 Further applications of Newton's laws 120

Case study 1 Dragging sheep: an Ig Nobel winner, useful physics and easier workplaces 153

- 6 Work, force and energy 155
- 7 Conservation of energy 182
- 8 Linear momentum and collisions 213
- 9 Rotational motion 248
- 10 Energy and momentum in rotating systems 289
- **11** Gravity 323
- 12 Special relativity 349

Case study 2 Geodesy and gravity can tell us about our changing planet 377

## PART 2 Mechanical properties of solids and fluids 379

**13** Fluid statics 380

Case study 3 Measuring time by understanding fluids 405

- 14 Fluid dynamics 407
- **15** Solids 434

## PART 3 Oscillations and mechanical waves 463

- **16** Oscillatory motion 464
- 17 Wave motion 495
- 18 Superposition and interference 530

#### PART 4 Thermodynamics 561

- 19 Heat and temperature 562
- **20** Energy transfer processes and thermodynamics 588
- 21 The kinetic theory of gases 612
- 22 The second law of thermodynamics, heat engines and entropy 635

Case study 5 Remote sensing the atmosphere 664



#### PART 5 Electricity and magnetism 667

- 23 Electric fields 668
- **24** Gauss's law 694
- 25 Electric potential 713
- 26 Energy and capacitance 738
- **27** Current and resistance 760

Case study 6 BSCCO: a high-temperature

- 28 Direct-current circuits 783
- 29 Magnetic fields 815
- 30 Magnetic forces 843
- **31** Faraday's law 874
- 32 Inductance 900
- 33 Alternating-current circuits 926
- **34** Electromagnetic waves 950

Case study 7 Accelerator mass spectrometry 971

#### PART 6 Light and optics 973

- **35** The nature of light and the principles of ray optics 974
- 36 Image formation 998
- **37** Wave optics 1036
- 38 Diffraction patterns and polarisation 1059

Case study 8 Fibre optics and the human body 1085

#### PART 7 Quantum physics 1087

- **39** Quantisation and wave-particle duality 1088
- **40** Introduction to quantum mechanics 1111
- 41 Atomic physics 1138
- **42** Quantum physics of molecules and solids 1168
- 43 Nuclei and radioactivity 1200
- 44 Particle physics 1242

Case study 9 The discovery of the Higgs boson 1268

#### **Appendices A-1**

- A SI units A-1
- **B** Mathematics review B-1
- C Tables of data C-1
  Answers to Quick Quizzes ANS-1
  Answers to odd-numbered problems ANS-4
  Index I-1

## **Contents**

#### Volume 2



Preface	ix
About the authors	xii
Acknowledgements	xiv
To the student	xvi
Guide to the text	xviii
Guide to the online resources	xxii

#### Part 5

Electricity and magnetism 667

	, ,	
23 Elect	ric fields	668
23.1	Properties of electric charges	669
23.2	Coulomb's law	672
23.3	The electric field	676
23.4	Electric field of a continuous	
	charge distribution	679
23.5	Electric field lines	683
23.6	Motion of a charged particle	
	in a uniform electric field	685
<b>24</b> Gaus	s's law	694
24.1	Electric flux	695
24.2	Gauss's law	697
24.3	Application of Gauss's law to	
	various charge distributions	700
24.4	Conductors in electrostatic equilibrium	705
25 Elect	ric potential	713
25.1	Electric potential and potential difference	714
25.2	Potential difference in a uniform	
	electric field	716
25.3	Electric potential and potential energy	
	due to point charges	719
25.4	Calculating the electric field	
	from the electric potential	722
25.5	Electric potential due to continuous	
	charge distributions	725
25.6	Electric potential due to a charged	
	conductor	728
25.7	The Millikan oil-drop experiment	731

26	Energ	gy and capacitance	738
		Energy stored in a field	739
	26.2	Dipoles and dielectrics	741
	26.3	Capacitance	745
	26.4	Energy stored in a capacitor	748
	26.5	Capacitors with dielectrics	751
27	Curre	ent and resistance	760
	27.1	Electric current	761
	27.2	Resistance	764
	27.3	Conductivity	768
	27.4	Electrical power	773
		Case study 6 BSCCO:	
		a high-temperature superconductor with local roots	781
28	Direc	t-current circuits	783
	28.1	Circuits and circuit diagrams	784
		Kirchhoff's rules	786
	28.3	Resistors in series and in parallel	790
	28.4	Voltmeters and ammeters	797
	28.5	Capacitors in series and in parallel	798
	28.6	RC circuits	802
29	Magn	netic fields	815
	29.1	Magnetism and magnetic fields	816
	29.2	The Biot-Savart law	816
	29.3	Ampère's law	822
	29.4	The magnetic field of a solenoid	825
	29.5	Gauss's law in magnetism	827
		Magnetic materials	830
	29.7	The magnetic field of the Earth	834
30	Magn	netic forces	843
		Magnetic fields and forces	844
	30.2	Motion of a charged particle	
		in a uniform magnetic field	846
	30.3	Magnetic force acting on a	
		current-carrying conductor	852
	30.4	Torque on a current loop in	
		a uniform magnetic field	856
		The Hall effect	859
	30.6	Materials in magnetic fields	861

	day's law	874
31.1	Faraday's law of induction	875
	Induced emf and electric fields	879
31.3	Motional emf	881
31.4	Lenz's law	884
31.5	Generators and motors	888
<b>32</b> Indu	otance	900
32.1	Self-induction and inductance	901
32.2	RL circuits	903
32.3	Energy in a magnetic field	905
32.4	Mutual inductance	908
32.5	Oscillations in an LC circuit	912
32.6	The RLC circuit	916
33 Alter	nating-current circuits	926
33.1	Resistors in an AC circuit	927
33.2	Inductors in an AC circuit	930
33.3	Capacitors in an AC circuit	932
33.4	The RLC series circuit	934
33.5	Power in an AC circuit	937
33.6	Resonance in a series RLC circuit	939
33.7	Rectifiers and filters	941
34 Elect	romagnetic waves	950
34.1	Maxwell's equations	951
34.2	Plane electromagnetic waves	955
34.3	Energy carried by electromagnetic	
	waves	959
34.4	Momentum and radiation pressure	962
34.5	The spectrum of electromagnetic	
	waves	964
	Case study 7 Accelerator mass	
	spectrometry	971

## Part 6 Light and optics 973

<b>35</b> The r	nature of light and the principles	
of ray	optics	974
35.1	The nature of light	975
35.2	The ray approximation in ray optics	976
35.3	Analysis model: wave	
	undergoing reflection	977
35.4	Analysis model: wave undergoing	
	refraction	982
35.5	Total internal reflection	989
<b>36</b> Imag	e formation	998
36.1	Images formed by flat mirrors	999
36.2	Images formed by spherical mirrors	1000
36.3	Images formed by refraction	1008
36.4	Images formed by thin lenses	1012

36.5	Image aberrations	1019
36.6		1020
36.7		1023
	ve optics	1036
37.1		1037
37.2	Analysis model: interference of waves	1039
	Intensity distribution of the double-slit	
	interference pattern	1042
37.4	Interference in thin films	1045
37.5	The Michelson interferometer	1049
38 Diff	action patterns and polarisation	1059
38.1		1060
38.2		
	apertures	1065
38.0	The diffraction grating	1067
38.4	Diffraction of X-rays by crystals	1071
38.	Polarisation of light waves	1073
	Case study 8 Fibre optics and the	
	human body	1085

## Part 7 Quantum physics 1087

39	Quan	tisation and wave-particle duality	1088
	39.1	Blackbody radiation and the	
		introduction of quantisation	1089
	39.2	Atomic spectra of gases	1093
	39.3	Particle-like behaviour of light	1095
	39.4	Wave-like behaviour of particles	1102
	39.5	The double-slit experiment revisited	1104
40	Introd	duction to quantum mechanics	1111
	40.1	The quantum mechanical wave function	1112
	40.2	The uncertainty principle	1115
	40.3	The Schrödinger equation	1117
	40.4	Analysis model: quantum particle	
		with boundary conditions	1118
	40.5	The simple harmonic oscillator	
		in quantum mechanics	1124
	40.6	A particle in a well of finite height	1126
	40.7	Quantum tunnelling	1128
41	Atom	ic physics	1138
	41.1	Early models of the atom	1139
	41.2	The quantum model of the	
		hydrogen atom	1142
	41.3	Some wave functions for hydrogen	1145
	41.4	Angular momentum in quantum	
		mechanics	1148
	41.5	The exclusion principle and the	
		periodic table	1153

	NA-us su stancia su satur	
41.6	More on atomic spectra:	1150
	visible and X-ray	1156
41.7	Spontaneous and stimulated transitions	
	lasers	1159
	tum physics of molecules and solids	1168
42.1	Molecular bonds	1169
42.2	Energy states and spectra of molecules	1171
42.3	Bonding in solids	1178
42.4	Free-electron theory of metals	1181
42.5	Band theory of solids	1185
42.6	Electrical conduction in metals,	
	insulators and semiconductors	1186
42.7	Semiconductor devices	1189
42.8	Superconductivity	1193
43 Nucle	ei and radioactivity	1200
	Properties of atomic nuclei	1201
43.2	Nuclear models	1205
43.3	Nuclear angular momenta and	
	magnetic resonance imaging	1208
43.4	Radioactivity	1210
43.5	Nuclear reactions	1220
43.6	Nuclear reactors	1224
43.7	Interactions of radiation with matter	1230
44 Partio	cle Physics	1242
44.1	Antiparticles	1243
44.2	Mesons and the beginning	
	of particle physics	1245
44.3	The fundamental forces and	
	feynman diagrams	1246
44.4	Classification of particles	1247
44.5	Conservation laws	1249
44.6	Strange particles and strangeness	1252
44.7	Quarks and colour	1253
44.8	The standard model	1256
44.9	Particle physics and cosmology	1258
44.10	Problems and perspectives	1262
	Case study 9 The discovery of the	1000

#### Appendix A SI units

Table A.1	SI units	A-1
Table A.2	Some derived SI units	A-1

#### Appendix B Mathematics review

B.1	Scientific notation	B-1
B.2	Algebra	B-2
<b>B.3</b>	Geometry	B-4
<b>B.4</b>	Trigonometry	B-6
B.5	Series expansions	B-7
<b>B.</b> 6	Vectors	B-8
<b>B.7</b>	Differential calculus	B-10
<b>B.</b> 8	Integral calculus	B-13
<b>B.9</b>	Complex numbers	B-16

#### Appendix C Tables of data

Table C.1	Conversion factors	C-1
Table C.2	Symbols, dimensions, and	C-2
	units of physical quantities	U-2

Answers to Quick Quizzes	ANS-1
Answers to odd-numbered problems	ANS-4
Index	I-1

### **Preface**

This second edition of *Physics for global scientists and engineers* is an adaptation of the classic text *Physics for scientists and engineers* by Serway and Jewett to better suit students and instructors outside of the US. The language used has been modified, examples and case studies from local regions have been included, and quantities are given in SI units rather than imperial, except where a unit conversion is part of the learning objective for the problem. Uncertainty analysis is an integrated part of the text, in keeping with the empirical nature of the subject, and to help support students' learning in laboratories and reduce the 'disconnect' that sometimes occurs between the laboratory component of a course and the lecture/tutorial components. We have retained the excellent features of the original text, such as Pitfall Preventions and the selection of Quick Quizzes, conceptual and quantitative questions, as well as pedagogical features such as the *Try this* experiments.

The sequence of content reflects the ongoing development of physics. Rather than dividing the content into classical and modern, with the modern physics section largely consisting of discoveries and theories now about 100 years old, we instead divide the material by topic. Hence, we include the material on relativity in the first section on mechanics, where it is integrated with Newtonian mechanics that gives students an early introduction into what many find to be one of the more exciting aspects of physics. This arrangement also allows a stronger focus on quantum physics as the unifying theory that describes the physics of atoms, molecules and nuclei in the final chapters.

### Objectives

This introductory physics textbook has two main objectives: to provide the student with a clear and logical presentation of the basic concepts and principles of physics and to strengthen an understanding of the concepts and principles through a broad range of interesting real-world applications. To meet these objectives, we emphasise sound physical arguments and problem-solving methodology. At the same time, we attempt to motivate the student through case studies and practical examples that demonstrate the role of physics in other disciplines, including engineering, chemistry, biology and medicine.

## Changes from the ninth edition of Serway and Jewett's *Physics for scientists* and engineers and an overview of the second edition

A number of changes and improvements were made for the first edition of this text and these have been built upon for this second edition. The new features are based on our experiences and on current trends in science education. Other changes were incorporated in response to comments and suggestions offered by reviewers of the manuscript and our colleagues.

Line-by-line revision of the examples, questions and problems set. Each example, question and problem has been reviewed and many have been revised, to improve both readability and appeal to an international student cohort. Except in a few cases where a unit conversion is a deliberate element of a problem, all quantities are given in SI units. We have made careful revisions to worked examples so that the use of Analysis models and Problem-solving strategies are made more explicit and followed more consistently. The use of diagrams of various sorts to represent the situation, and as a first step in understanding the physical situation, is used in all but very simple mathematical problems. Solutions are presented symbolically as far as possible, and dimension checking is performed before numbers are substituted at the end. This approach helps students to think symbolically when they solve problems, and to check that their analysis is at least plausible instead of automatically looking to insert numbers into an equation to solve a problem.

Changes to and re-ordering of content. For the first edition, the material on relativity was placed in the mechanics section, giving students an early introduction to an area of physics that many find exciting and that is comparatively modern. A new chapter on the mechanical properties of solids was added, and the material on mechanical properties of fluids was expanded into two chapters including both static and dynamic properties. These chapters are grouped together in Part 2, where they

follow logically from the mechanics introduced in Part 1. The section on X-ray diffraction was expanded, as this is a significant technique in analysis of materials, and is one often encountered in undergraduate teaching laboratories. Part 7, on Quantum Physics, groups together our treatment of all those physical systems that are described by quantum, rather than classical, mechanics.

For this second edition, Chapter 4, which describes Newton's laws, has been substantially revised based on recent physics education research. The concepts of 'weight' and 'apparent weight' are now dealt with far more explicitly and the language used to describe these concepts is discussed in detail. The section on Newton's third law has been expanded, and is now applied more explicitly in worked examples.

The problem solving strategy has been updated for this edition to reflect best practice in pedagogy. The second step, previously 'Categorise', has been replaced with 'Model', which asks students to consider what assumptions and approximations they can make, and what existing models they can apply. This better reflects problem solving strategies used by experts.

Integration of uncertainties. Uncertainty, or the degree to which you can be confident in a measurement or other experimental result, is a critical part of any empirical science. An understanding of the role of uncertainty is perhaps most important in physics, which relies on quantitative measurements to develop and test mathematically expressed theories and laws. Physics courses generally include a laboratory component in which students meet uncertainties, but they are generally missing from other contexts such as lectures, textbooks and homework problems. Because of this, students may have little practice at uncertainty analysis, and may see it as something that only ever needs to be considered in the lab. The new edition integrates uncertainty analysis into the text, beginning with a section in Chapter 1 on 'Uncertainties in Measurement' contributed by Associate Professor Les Kirkup, followed by the inclusion of uncertainties in at least one worked example per chapter and several end-of-chapter problems. In these examples and problems the uncertainty analysis is an integral part of the problem, and a range of techniques for calculating the final uncertainty are demonstrated. The number of significant figures shown in the final answer depends upon the uncertainty, rather than being fixed. In some examples and problems the uncertainties are expressed as tolerances, for example for electronic components, as is typical in engineering.

Focus questions. Each chapter begins with a question designed to engage the interest of the student in the material within the chapter. These questions use a range of contexts including historical, such as the discovery of the shape of the DNA molecule and the use of bubble chambers; everyday, such as rainbows and colour-travel paint on cars; and technological examples, such as solar panels, lasers and reinforced concrete. These questions are answered at the end of the chapter, drawing together ideas from within the chapter into an answer and an explanation.

'Try this' examples. Each chapter includes Try this examples in which students are instructed to perform a simple experiment, using everyday items they are likely to have at hand in an office or kitchen, and to observe and explain the results. Research has shown that when students are actively engaged, particularly by 'doing' as well as thinking, deeper learning is likely to result.

Case studies highlighting interesting and significant local and international research. This new edition contains nine case studies, four of which are new, written by scientists, including physiologists, chemists, biologists and physicists as well as engineers, from around the world. The case studies highlight the application of physics to disciplines such as ergonomics (ergonomics of sheep shearing) and medicine (fibre optics and the human body) and important developments such as the discovery of the Higgs boson. A number of additional case studies can be found online.

Expansion of the analysis model approach. The analysis model approach used in the previous edition is used in this version of *Physics* and is expanded to include dimension checking as an explicit step in problem solving. It lays out a standard set of situations that appear in most physics problems. These situations are based on four simplification models: particle, system, rigid object and wave. The student thinks about what the entity is doing and how it interacts with its environment and what assumptions and approximations can reasonably be made. This leads the student to identify a particular analysis model for the problem. As the student gains more experience, he or she will lean less on the analysis model approach and begin to identify fundamental principles directly, more like a physicist does. This approach is further reinforced in the end-of-chapter summary under the heading *Analysis models for problem solving*.

#### Content

The material in this book provides an introduction to physics at a level appropriate for first year calculus-based university physics courses. It will also be a useful reference for students continuing their physics studies beyond first year. The book is divided into seven parts. Part 1 (Chapters 1 to 12) deals with the fundamentals of Newtonian mechanics and introduces students to relativity; Part 2 (Chapters 13 to 15) introduces the mechanical properties of fluids and solids; Part 3 (Chapters 16 to 18) covers oscillations, mechanical waves and sound; Part 4 (Chapters 19 to 22) addresses heat and thermodynamics; Part 5 (Chapters 23 to 34) treats electricity and magnetism; Part 6 (Chapters 35 to 38) covers light and optics; and Part 7 (Chapters 39 to 44) introduces the concepts of quantum mechanics needed to describe the physics of atoms, molecules and nuclei.

#### Helpful features

*Pedagogical use of colour.* Readers should consult the **pedagogical colour chart** (inside the front cover) for a listing of the colour-coded symbols used in the text diagrams. This system is followed consistently throughout the text.

*Use of calculus.* We have introduced calculus gradually, keeping in mind that students often take introductory courses in calculus and physics concurrently. Most steps are shown when basic equations are developed, and reference is often made to mathematical appendices.

Appendices and endpapers. Several appendices are provided. Most of the appendix material represents a review of mathematical concepts and techniques used in the text, including scientific notation, algebra, geometry, trigonometry, vector algebra and calculus. Reference to these appendices is made throughout the text, and where this is done an icon appears in the margin to highlight the link. In addition to the mathematical reviews, the appendices contain tables of physical data, conversion factors, and the SI units of physical quantities as well as a periodic table of the elements. Other useful information – fundamental constants and physical data, planetary data, a list of standard prefixes, mathematical symbols, the Greek alphabet, and standard abbreviations are given on the endpapers for quick access.

### About the authors

Raymond A. Serway received his doctorate at Illinois Institute of Technology and is Professor Emeritus at James Madison University. In 2011, he was awarded with an honorary doctorate degree from his alma mater, Utica College. He received the 1990 Madison Scholar Award at James Madison University, where he taught for 17 years. Dr Serway began his teaching career at Clarkson University, where he conducted research and taught from 1967 to 1980. He was the recipient of the Distinguished Teaching Award at Clarkson University in 1977 and the Alumni Achievement Award from Utica College in 1985. As Guest Scientist at the IBM Research Laboratory in Zurich, Switzerland, he worked with K. Alex Müller, 1987 Nobel Prize recipient. Dr Serway also was a visiting scientist at Argonne National Laboratory, where he collaborated with his mentor and friend, the late Dr Sam Marshall. Dr Serway is the co-author of College Physics, Ninth Edition; Principles of Physics, Fifth Edition; Essentials of College Physics; Modern Physics, Third Edition; and the high school textbook Physics, published by Holt McDougal. In addition, Dr Serway has published more than 40 research papers in the field of condensed matter physics and has given more than 60 presentations at professional meetings. Dr Serway and his wife, Elizabeth, enjoy traveling, playing golf, fishing, gardening, singing in the church choir, and especially spending quality time with their four children, ten grandchildren, and a recent great grandson.

John W. Jewett, Jr. earned his undergraduate degree in physics at Drexel University and his doctorate at Ohio State University, specialising in optical and magnetic properties of condensed matter. Dr Jewett began his academic career at Richard Stockton College of New Jersey, where he taught from 1974 to 1984. He is currently Emeritus Professor of Physics at California State Polytechnic University, Pomona. Through his teaching career, Dr Jewett has been active in promoting effective physics education. In addition to receiving four National Science Foundation grants in physics education, he helped found and direct the Southern California Area Modern Physics Institute (SCAMPI) and Science IMPACT (Institute for Modern Pedagogy and Creative Teaching). Dr Jewett's honours include the Stockton Merit Award at Richard Stockton College in 1980, selection as Outstanding Professor at California State Polytechnic University for 1991-92, and the Excellence in Undergraduate Physics Teaching Award from the American Association of Physics Teachers (AAPT) in 1998. In 2010, he received an Alumni Lifetime Achievement Award from Drexel University in recognition of his contributions in physics education. He has given more than 100 presentations both domestically and abroad, including multiple presentations at national meetings of the AAPT. He has also published 25 research papers in condensed matter physics and physics education research. Dr Jewett is the author of *The* World of Physics: Mysteries, Magic, and Myth, which provides many connections between physics and everyday experiences. In addition to his work as the co-author for Physics for Scientists and Engineers, he is also the co-author on Principles of Physics, Fifth Edition, as well as Global Issues, a four-volume set of instruction manuals in integrated science for high school. Dr Jewett enjoys playing keyboard with his all-physicist band, travelling, underwater photography, learning foreign languages, and collecting antique quack medical devices that can be used as demonstration apparatus in physics lectures. Most importantly, he relishes spending time with his wife, Lisa, and their children and grandchildren.

Kate Wilson has a PhD in computational physics from Monash University and a Graduate Diploma in Secondary Teaching from the University of Canberra. She is a senior lecturer at UNSW Canberra (UNSW@ADFA) in the School of Engineering and Information Technology where she teaches in Civil Engineering, and is a member of the Learning and Teaching Group where she teaches the Graduate Teaching Program. Kate has been a member of the Sydney University Physics Education Research group, an Innovative Teaching and Educational Technology Fellow at the University of New South Wales, first year coordinator in physics at the Australian National University and director of the Australian Science Olympiads Physics Program. She has taught physics from first year algebra-based courses to third year condensed matter physics. She has published research on neural networks, magnetism, ballast water pumping and physics education. Her recent research looks at students' understanding of Newtonian mechanics, and this book is informed by that research. She is an author of the resource set 'Workshop Tutorials for Physics' and 'Nelson Physics for the Australian Curriculum Units 1 & 2' and 'Nelson Physics for the Australian Curriculum Units 3 & 4'.

Anna Wilson has a BSc(Hons) from the University of Bristol and obtained a PhD in nuclear physics from the University of Liverpool. She also has a Master of Higher Education from the Australian National University. She has worked at universities in the UK, the US, France and Australia. She has taught physics at all levels of the undergraduate degree, including algebrabased first year courses, quantum mechanics, and nuclear and particle physics, and is the recipient of teaching awards including an Australian Learning and Teaching Council Citation for Outstanding Contribution to Student Learning and an Award for Teaching Excellence. She has published research in the fields of optics, nuclear structure physics and higher education. While working on this book, Anna divided her time between the University of Canberra's Teaching and Learning Centre and the Research School of Physics and Engineering at the Australian National University. She is currently undertaking a second PhD in Education at the University of Stirling, UK.

Wayne Rowlands is a Senior Lecturer in the Department of Physics and Astronomy at Swinburne University of Technology. He has a PhD in laser atomic physics from the University of Melbourne, and a Graduate Certificate in Learning and Teaching from Swinburne University of Technology. His interests cover fundamental experimental research, science education and outreach. Wayne was a Chief Investigator in the ARC Centre of Excellence for Quantum-Atom Optics, with a particular interest in Bose-Einstein condensation. He is an active member of the Engineering and Science Education Research Group at Swinburne, has presented at education research conferences, and was invited to deliver the Australian Institute of Physics 'Youth Lecture' series of talks by the Victorian Branch (in 2002) and the Queensland Branch (in 2006). Wayne has been the editor of 'AOS News', the journal of the Australian Optical Society, and also served as a long-term presenter on the 3RRR radio science show 'Einstein A Go Go'.

## **Acknowledgements**

We would like to thank all the reviewers, listed below, for their helpful feedback on the manuscript. In particular, we would like to thank Alix and Matthew Verdon who read the entire mechanics section as well as various other chapters and made many helpful comments, greatly improving the rigour of the text, and Darren Goossens who assisted with the revision of the material on x-ray diffraction.

We greatly appreciate the case study authors, listed below, for their contribution not only in explaining their work at an appropriate level and in an engaging way, but for collaborating with us in ensuring that each case study was integrated well into the text.

- · Case study 1: Jack Harvey, John Culvenor, Warren Payne, Steve Cowley, Michael Lawrance and Robyn Williams
- · Case study 2: Will Featherstone
- Case study 3: Elizabeth Angstmann
- Case study 4: Nicoleta Gacieu
- Case study 5: David Low
- Case study 6: Jeff Tallon
- Case study 7: Stephan Winkler
- Case study 8: John Love
- Case study 9: Geoffrey Taylor

We would like to thank the case study authors from the previous edition, which can now be found online:

- Online Case Study 1: Chiara Neto
- Online Case Study 2: Joe Wolfe
- Online Case Study 3: Mark Boland
- Online Case Study 4: Tony Irwin

We would also like to thank all our colleagues who contributed photos, including David Low, Matthew Verdon, Patrick Helean, Steve Keough, Joe Wolfe, George Hatsidimitris, Les Kirkup, Elizabeth Angstmann, Paul Davidson and Darren Goossens. Andrew Papworth helped with laboratory equipment and access to students. We are particularly grateful to the many ANU, UNSW, ADFA, Monash, UTS and Physics Olympiad students who allowed us to take photos of them while they were trying to perform laboratory work. Laurence and Marcus also stood still long enough for a few photos to be taken, and we appreciate the important role Questacon has in encouraging their, and many other children's, interest in science.

The staff at Cengage Learning were always a pleasure to work with, and we would particularly like to thank Fiona Hammond, Lydia Crisp and Nathan Katz for their work on the project. The help from our editor, Stephanie Ayres, was also crucial to the production of this book.

Finally, we would like to thank our families, friends, colleagues and especially our students for their support and encouragement.

Cengage Learning would also like to thank the following reviewers for their insightful and helpful feedback:

- Wayne Hutchison, University of New South Wales at the Australian Defence Force Academy
- Jim Webb, Griffith University
- David Parlevliet, Murdoch University
- Helen Georgiou, University of Sydney
- Dr Barry G Blundell, Auckland University of Technology
- Patrick Bowman, Massey University
- Joachim Brand, Massey University
- · Matthew Collins, Charles Sturt University

- Allan Ernest, Charles Sturt University
- David Hoxley, La Trobe University
- Stephen Hughes, Queensland University of Technology
- Peter Killen, University Of Sunshine Coast
- Les Kirkup, University of Technology Sydney
- David Low, University of New South Wales at Australian Defence Force Academy
- Brendan McGann, Curtin University
- Nick Mermelengas, University of South Australia
- David Mills, Monash University
- Don Neely, University of Western Sydney
- John O'Byrne, University of Sydney
- Geoffrey Pang, Central Queensland University
- Darren Pearce, Queensland University of Technology
- Jamie Quinton, Flinders University
- Anton Rayner, University of Queensland
- Ben Ruck, Victoria University of Wellington
- Andrew Smith, Monash University
- Geoff Swan, Edith Cowan University
- M.N. Thomson, University of Melbourne
- Matthew Verdon, Australian Science Innovations
- Margaret Wegener, University of Queensland
- Jim Woolnough, University of Canberra
- Marjan Zadnik, Curtin University
- William Zealey, University of Wollongong

As well as several other anonymous reviewers.

Every attempt has been made to trace and acknowledge copyright holders. Where the attempt has been unsuccessful, the publishers welcome information that would redress the situation.

### To the student

### How to study

The most effective way to learn physics, or any other subject, is to be as active in your learning as possible.

Before going to lectures, read any notes provided in advance and any relevant sections of the text book. During lectures, pay attention and try to fit what is being discussed in lectures into your existing understanding and knowledge. Identify anything that doesn't seem to fit, and ask questions. If there are questions or activities in lectures, participate. After lectures, do any assigned homework problems, and review your understanding of the lecture content. Use resources including the textbook to help you. Work through example problems, don't just read them. Do the *Try this* examples – and try to predict what will happen before you do the experiment. When you try to explain what you observed, pay particular attention to any mismatch between your predictions and observations. Use other resources, such as websites, other books, articles and other students.

**Find colleagues to study with**. Sometimes an explanation from a friend will be easier to understand than one from a lecturer or tutor. Explaining things yourself to colleagues is also a great way to learn because it forces you to put into clear terms what you know, and can help you identify when you don't really understand a concept or principle as well as you thought you did. Anyone who has taught will tell you that teaching a subject is the best way to learn it yourself.

**Participate** in tutorials and laboratory classes. Ask lots of questions, think about what you are doing, and *ask yourself* lots of questions to make sure you understand. Use the opportunities to interact with teaching staff and other students. To really learn how to do something, you need to practice doing it – this is what laboratory and tutorial classes are for – for you to apply what you have learnt in lectures and from other resources and do some physics.

**Use this book**. Don't just read it, **do** the examples, problems, quiz questions and *Try this* experiments. We have tried to provide lots of opportunities for you to practice using the concepts and principles. When you do read, think about what you are reading, make notes of anything that you don't understand and ask questions of your lecturers and tutors, and other students. Often you will need to read a section more than once so that you understand it, especially when it is material that is new to you.

Work through the examples yourself, without looking at the solutions, then check your solution. Make sure you think carefully about any differences in your solution and the one given. Have you made a mistake? Have you made different simplifying assumptions? Follow the general problem-solving strategy, particularly ensuring that you understand the physical situation and which concepts and principles can be applied *before* you look to any equations. When you have found a solution, check that it is dimensionally correct and physically sensible. This is a good habit to get into, and will serve you well in exams. Few things annoy a marker more than dimensionally incorrect answers (or answers with missing units), or answers that are physically silly. Each chapter has many problems for you to practice on, as well as conceptual questions that will help you apply the concepts and principles covered in the chapter. It is important to be able to apply them without always resorting to an equation. Answers to *Quick quizzes* are given at the end of the textbook, and solutions to selected end-of-chapter questions and problems are provided in the accompanied *Student Solutions Manual*.

Do the *Try this* experiments. They have been designed to use only simple equipment that you can find in an office or kitchen, with very few exceptions. Use a *predict – observe – explain* strategy. Think about what you expect to happen before you do the experiment, based on your existing knowledge. Observe carefully what does happen, and repeat the experiment if necessary. Ask anyone else who is working with you to also observe, or to do the experiment while you watch. Then explain your observations, comparing them with your initial predictions. Was your prediction correct, and if not, why not? Think about similar situations you may have observed that can be explained by the same principles.

Use the online resources. Use the online tutorial material and Enhanced WebAssign content. Work through the tutorials, and use the Active Figures. Use a *predict – observe – explain* strategy with the Active Figures.

Set up a regular study schedule, and spend some time at least a few times each week on your study, making it as active as possible – doing, not just reading. Do not wait until just before the exam and then try to 'cram' a semester's worth of material.

Finally, and most importantly, think! Focus on understanding and applying the concepts and principles, rather than memorising equations.

We wish you great enjoyment and success in your studies.

Kate Wilson, Anna Wilson and Wayne Rowlands

## Guide to the text


As you read this text you will find a number of features in every chapter to enhance your study of physics and help you understand how the theory is applied in the real world.

#### PART OPENING FEATURES



The part opener introduces the branch of physics to be covered in the following chapters, providing an overview of how the chapters relate to each other. Each part opener has a **vignette** that includes a real-world scenario and visual, providing context to the concepts to be covered.

#### CHAPTER OPENING FEATURES



Gain an insight into how physics theories relate to the real world through the **chapter opening vignette** with focus questions at the beginning of each chapter. The vignette is then revisited at the end of each chapter.

The **learning objectives** give you a clear sense of the topics covered in each chapter and what you should be able to do after reading the chapter.

#### FEATURES WITHIN CHAPTERS

#### **Key Equations**



Key equations, concepts and laws are highlighted to help you identify important information.

Key equations are also numbered for easy reference.

#### Quick Quiz

#### Quick Quiz 5.5

Imagine the person shown in Figure 5.24 is holding a ball in their hand. They gently let go of the ball (not throw it) when they are at the position shown in Figure 5.24. What is the path of the ball as seen by this person? (a) It stays where they released it, floating next to their hand. (b) It falls to land approximately at their feet. (c) It falls to land behind them, approximately where their feet were when they released it. Hint: look at Figure 4.24 and draw a similar pair of diagrams for this situation.

Test your progress through each section by answering the Quick Quiz questions as you progress through the chapter.

#### **Pitfall Prevention**

#### Pitfall Prevention

boxes give tips to help you avoid common physics mistakes and misconceptions.

#### Pitfall Prevention 91

The radian is an unusual unit. An angle expressed in radians is a pure number. It is a ratio of two lengths, so it is dimensionless. In rotational equations, you must use angles expressed in radians.

Don't fall into the trap of using angles measured in degrees in rotational equations. Be careful how you use your calculator make sure you know what units it is working in!

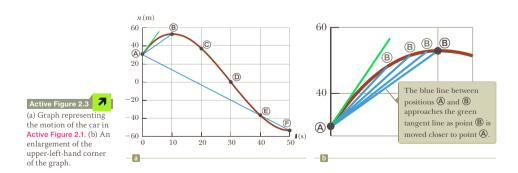
#### **TRY THIS**

Stand next to one friend (A) and get two friends (B and C) to stand next to each other facing you, so they are the same distance from you and the person (A) standing next to you. You and your friend (A) throw a ball to the person (B or C) opposite you at exactly the same time, so they can catch them. The balls must travel the same horizontal distance, but you can throw them with different maximum heights. Does the ball with the higher or lower maximum height reach the person it is thrown to first? Does this happen every time?

Try this boxes provide examples of simple experiments using everyday items that you can easily try at home.

#### **Active figures**





Active Figures indicate concepts that are supported by interactive animated presentations in the Physics companion website.

#### **Worked Example**

#### Example 5.12

agine a space station in the shape of a wheel like that shown in Figure 5.24, with a radius to the external wall of 250 m. If the inhabitants are to feel as if they are subject to normal Earth surface gravity, what linear speed must the 'floor' of the space station be moving at? What period of rotation does this correspond to?

Examine Figure 5.24. The rotational acceleration is caused by the force of the floor acting on the person. This acceleration needs to be the same as that due to the Earth's gravitational field at the surface of the Earth. This will give a normal force acting on the person's feet equal to the normal force they would experience standing on the ground on Earth.

Model We will treat the situation from the point of view of an observer outside the space station, not rotating but otherwise moving with it.

Analyse We want the centripetal force (the normal force) to be equal to mgwhere g is the magnitude of the acceleration due to gravity on Earth's surface.

$$n = \frac{mv^2}{r} = mg$$

Rearranging for v:

 $[LT^{-1}] = ([L][LT^{-2}])^{\frac{1}{2}} = [LT^{-1}] \ \odot$ 

Check dimensions:

$$\nu = \sqrt{250 \text{ m} \times 9.8 \text{ m.s}^{-2}} = 2450 \text{ m.s}^{-1}$$

Any point on the floor is travelling at 2450 m.s<sup>-1</sup>, and travels a distance of  $d = 2\pi r = 1570$  m in each rotational period. Therefore the period of rotation is  $T = \frac{d}{v} = 0.64$  s.

What If? What if the space station had concentric floors and was spinning to give an 'artificial gravity' equal to gon the outermost floor? What would happen to an inhabitant's sensation of weight as they moved to a more inner floor?

**Answer** The period of rotation would be the same, but the radius would be smaller. As  $T = \frac{2\pi r}{r}$ , the velocity must be

directly proportional to the radius. The centripetal acceleration, which is the 'artificial gravity' is  $a_c = \frac{v^2}{r}$ . So if  $r \to \frac{1}{2}r$ , then  $v \to \frac{1}{2}v$  and  $v^2 \to \frac{1}{4}v^2$ , so  $a_c \to \frac{1}{2}a_c$ . Hence the artificial gravity decreases as you move closer to the centre of the space station.

Finalise The linear speed scales with the square root of the radius, as does the rotational period. So the larger the spacecraft, the greater the linear speed must be, but also the greater the rotational period. Hence the frequency of rotation is smaller for larger spacecraft.

Worked Examples provide conceptual explanations along with the calculations for every step. The examples closely follow the authors' proven General Problem Solving Strategy, which is introduced in Chapter 2 to reinforce good problem solving habits. About one-third of the worked examples include What If? extensions, which further strengthens conceptual understanding.

#### **ICONS**



Wherever you see the Go online! icon you will find additional relevant material, including Active Figures, on the book's website at http://www.cengagebrain. com.



The Uncertainty icon highlights coverage of uncertainty, which is integrated throughout the book to help you understand this important concept in context.






The NEW Maths icon highlights mathematical concepts that are covered in Appendix B, directing you to the relevant content in the appendix for revision.

#### **END-OF-CHAPTER FEATURES**


At the end of each chapter you'll find several tools to help you to review, practise and extend your knowledge of the key learning objectives.



- Revisit the chapter opening vignette to see how the chapter has helped you to understand the concepts involved.
- Definitions, Concepts and principles and Analysis for problem-solving sections complete the Summary at the end of every chapter.
- Conceptual questions and an extensive set of Problems are also included at the end of each chapter. About two thirds of the problems are keyed to specific sections of the chapter.

The Additional problems and Challenge problems will require you to synthesise key ideas from several sections.

#### CASE STUDIES



International and regional Case studies have been written by practitioners from a wide range of disciplines and cover relevant applications and research in physics.

## Guide to the online resources

#### FOR THE INSTRUCTOR

Cengage Learning is pleased to provide you with a selection of resources that will help you prepare your lectures and assessments. These teaching tools are accessible via cengage.com.au/instructors for Australia or cengage.co.nz/instructors for New Zealand.



**Enhanced Web Assign** is a powerful online instructional system with assignable questions taken directly from your textbook, powerful course analytics and a Gradebook. Instructors save time spent grading, and students receive instant feedback on problems. Key features include: all of the end-of-chapter Problems, Conceptual Questions, Quick Quizzes, Master It tutorials and multimedia Watch Its. Learn more at webassign.com.

Talk to your Learning Consultant about setting up Enhanced Web Assign for your course.



#### **PowerLecture DVD**

The **PowerLecture Instructor's Resource DVD** provides everything you need for Physics. Key content includes art and images from the text, PowerPoint lectures, ExamView test generator software with questions, instructor's manual, solutions to all questions and problems in the text, animated **Active Figure simulations**, and a **physics movie** library.



#### **INSTRUCTOR'S MANUAL**

The Instructor's Manual includes:

- learning objectives
- suggestions for lecture demonstrations
- example tutorial and lab class activities.



#### **SOLUTIONS MANUAL**

The Solutions Manual includes complete worked solutions to all the end-of-chapter conceptual questions and problems in the text.



#### **WORD-BASED TEST BANK**

This bank of questions has been developed with the text for the creation of quizzes, tests and exams for your students. Deliver tests from your LMS and your classroom.



#### POWERPOINT™ PRESENTATIONS

Use the chapter-by-chapter PowerPoint presentations to enhance your lectures and handouts in order to reinforce the key principles of your subject.



#### ARTWORK FROM THE TEXT

Add the digital files of figures, graphs and pictures into your course management system, use them in student handouts, or copy them into your lecture presentations.

#### FOR THE STUDENT

#### STUDENT COMPANION WEBSITE

Visit the Physics companion website. You'll find:

- Revision quizzes
- Active Figures
- Solutions to selected questions from the text
- Extra case studies
- Chapter summaries, and
- Useful weblinks.











## **WebAssign**

Enhanced Web Assign has assignable online questions taken directly from your textbook including all of the end-of-chapter Problems, Conceptual Questions, Quick Quizzes, Master It tutorials, and multimedia Watch Its. Ask your Instructor for details on how to access activities in Enhanced Web Assign.

## Electricity and magnetism

PART

The Australian Synchrotron in Melbourne uses electric and magnetic fields to accelerate and contain fast-moving charged particles. The accelerating particles emit electromagnetic radiation that is used for medical diagnostics and therapy, materials engineering and scientific research, among other applications.



We now study the branch of physics concerned with electric and magnetic phenomena. The laws of electricity and magnetism play a central role in the operation of all electrical and electronic devices, as well as electricity production and transmission, and natural phenomena such as lightning. More fundamentally, the interatomic and intermolecular forces responsible for the formation of solids and liquids are electric in origin.

Evidence in Chinese documents suggests magnetism was observed as early as 2000 BCE. The ancient Greeks knew about electric forces from rubbing amber on cloth to build up static charge, and about magnetic forces from observations that the naturally occurring stone *magnetite* (Fe<sub>3</sub>O<sub>4</sub>) is attracted to iron.

However, not until the early part of the 19th century did scientists establish through careful experiments that electricity and magnetism are related phenomena. In 1873, James Clerk Maxwell used these experiments as a basis for formulating the laws of electromagnetism as we know them today. Maxwell's contributions to the field of electromagnetism were especially significant because the laws he formulated are basic to *all* forms of electromagnetic phenomena.

In this section we study these laws of electricity and magnetism, and look at applications such as motors and generators, cyclotrons and synchrotrons, and simple AC (alternating current) and DC (direct current) electric circuits.

# chapter 23

## Electric fields

The physics lecturer shown is blowing bubbles past a Van de Graaff generator. Initially the stream of bubbles is drawn towards the dome of the generator, then their behaviour changes, and later bubbles fly away from the generator. Why are the first bubbles attracted to the generator and the later ones repelled by it?



- **23.1** Properties of electric charges
- 23.2 Coulomb's law
- 23.3 The electric field
- 23.4 Electric field of a continuous charge distribution
- 23.5 Electric field lines
- 23.6 Motion of a charged particle in a uniform electric field

#### On completing this chapter, students will understand:

- that charge can be positive or negative
- that charges exert forces on each other and that like charges repel and unlike charges attract
- that charging can occur by conduction or induction
- how the electrostatic force varies with distance for point charges
- how the electrostatic force can be described using a field
- that electric fields can be represented using field lines.

#### Students will be able to:

- describe the interaction of charged objects
- distinguish between charging by conduction and charging by induction
- use Coulomb's law to calculate the force on a charged object
- calculate the electric field due to discrete and continuous charge distributions
- draw electric field lines to represent electric fields
- analyse the motion of a charged particle in a uniform electric field.

In this chapter, we begin the study of electromagnetism. In Chapter 11 we met the first of the four fundamental forces — gravity. Gravity is the means by which particles with mass interact. The electromagnetic force is the means by which charged particles interact and is the second of the fundamental forces that we shall investigate. We begin by describing some basic properties of one manifestation of the electromagnetic force, the electrostatic force that exists between any two stationary charged particles. Just as the gravitational force due to an object can be described using the concept of a gravitational field, the electrostatic force due to an object can be described using an electric field. We shall look at the other fundamental forces — the strong and weak nuclear forces — later in this book.



The problems found in this chapter may be assigned online in Enhanced Web Assign.