Ninth edition

CORPORATE FINANCE AND INVESTMENT

Decisions and strategies





Richard Pike, Bill Neale and Saeed Akbar with Philip Linsley

CORPORATE FINANCE AND INVESTMENT



At Pearson, we have a simple mission: to help people make more of their lives through learning.

We combine innovative learning technology with trusted content and educational expertise to provide engaging and effective learning experiences that serve people wherever and whenever they are learning.

From classroom to boardroom, our curriculum materials, digital learning tools and testing programmes help to educate millions of people worldwide – more than any other private enterprise.

Every day our work helps learning flourish, and wherever learning flourishes, so do people.

To learn more, please visit us at www.pearson.com/uk



CORPORATE FINANCE AND INVESTMENT

DECISIONS AND STRATEGIES

Ninth Edition

Richard Pike, Bill Neale and Saeed Akbar with Philip Linsley



Pearson Education Limited

KAO Two KAO Park Harlow CM17 9NA United Kingdom Tel: +44 (0)1279 623623

Web: www.pearson.com/uk

First published 1993 (print)

Eighth edition published 2015 (print and electronic)

Ninth edition published 2018 (print and electronic)

- © Prentice Hall Europe 1993, 1999 (print)
- © Pearson Education Limited 2003
- © Pearson Education Limited 2012, 2015, 2018 (print and electronic)

The rights of Richard Pike, Charles William Neale and Saeed Akbar with Philip Linsley to be identified as authors of this work have been asserted by them in accordance with the Copyright, Designs and Patents Act 1988

The print publication is protected by copyright. Prior to any prohibited reproduction, storage in a retrieval system, distribution or transmission in any form or by any means, electronic, mechanical, recording or otherwise, permission should be obtained from the publisher or, where applicable, a licence permitting restricted copying in the United Kingdom should be obtained from the Copyright Licensing Agency Ltd, Barnard's Inn, 86 Fetter Lane, London EC4A 1EN.

The ePublication is protected by copyright and must not be copied, reproduced, transferred, distributed, leased, licensed or publicly performed or used in any way except as specifically permitted in writing by the publishers, as allowed under the terms and conditions under which it was purchased, or as strictly permitted by applicable copyright law. Any unauthorised distribution or use of this text may be a direct infringement of the author's and the publishers' rights and those responsible may be liable in law accordingly.

All trademarks used herein are the property of their respective owners. The use of any trademark in this text does not vest in the author or publisher any trademark ownership rights in such trademarks, nor does the use of such trademarks imply any affiliation with or endorsement of this book by such owners.

Pearson Education is not responsible for the content of third-party internet sites.

The Financial Times. With a worldwide network of highly respected journalists, The Financial Times provides global business news, insightful opinion and expert analysis of business, finance and politics. With over 500 journalists reporting from 50 countries worldwide, our in-depth coverage of international news is objectively reported and analysed from an independent, global perspective. To find out more, visit www.ft.com/pearsonoffer.

ISBN: 978-1-292-20854-1 (print) 978-1-292-20858-9 (PDF) 978-1-292-20857-2 (ePub)

British Library Cataloguing-in-Publication Data

A catalogue record for the print edition is available from the British Library

Library of Congress Cataloging-in-Publication Data

Names: Pike, Richard (Richard H.), author. | Neale, Bill, author. | Akbar,

Saeed (Accounting professor), author.

Title: Corporate finance and investment: decisions and strategies / Richard

Pike, Bill Neale, Saeed Akbar; with Philip Linsley.

Description: Ninth edition. | Harlow, United Kingdom: Pearson, 2018.

Identifiers: LCCN 2018002026 | ISBN 9781292208541 (print) | ISBN 9781292208589 (pdf) |

ISBN 9781292208572 (epub)

Subjects: LCSH: Corporations—Great Britain—Finance. | Investments—Great

Britain. | Corporations—Europe—Finance.

Classification: LCC HG4135 .P35 2018 | DDC 658.150941—dc23

LC record available at https://urldefense.proofpoint.com/v2/url?u=https-3A__lccn.loc.gov_2018002026&d =DwlFAg&c=0YLnzTkWOdJlub_y7qAx8Q&r=eK0q0-QqUPIJD10LTc7YiWdHxmNowNBMcvK9N3XeA-U& m=bkj9Bjw7LckhsbHYYZKZCwBjEi7GA63AtWxPSLCNp3l&s=yUpZMezgDvGmn9MXSXJAHvJpUa6GlRj lDwyxcVdzVQo&e=

10 9 8 7 6 5 4 3 2 1 22 21 20 19 18


Cover image © shuoshu/DigitalVision Vectors/Getty Images

Print edition typeset in 9.5/12 pt Palatino LT Pro by iEnergizer, Aptara $^{\otimes}$ Ltd. Printed in Slovakia by Neografia

NOTE THAT ANY PAGE CROSS REFERENCES REFER TO THE PRINT EDITION

Brief contents

List of figures and tables Preface Authors' acknowledgements Publisher's acknowledgements	xi xv xi; x;
Part I A framework for financial decisions 1 An overview of financial management 2 The financial environment 3 Present values, and bond and share valuation	23 53
Part II Investment decisions and strategies 4 Investment appraisal methods 5 Project appraisal – applications 6 Investment strategy and process	87 83 112 139
Part III Value, risk and the required return 7 Analysing investment risk 8 Relationships between investments: portfolio theory 9 Setting the risk premium: the Capital Asset Pricing Model (CAPM) 10 The required rate of return on investment 11 Enterprise value and equity value 12 Identifying and valuing options	157 158 187 206 247 270 302
Part IV Short-term financing and policies 13 Risk and treasury management 14 Working capital and short-term asset management 15 Short- and medium-term finance	327 329 359 396
Part V Strategic financial decisions 16 Long-term finance 17 Returning value to shareholders: the dividend decision 18 Capital structure and the required return 19 Does capital structure really matter? 20 Acquisitions and re-structuring	433 480 515 557 585
Part VI International financial management 21 Managing currency risk 22 Foreign investment decisions 23 Key issues in modern finance: a review	64 3 643 683 719
Appendix A Solutions to self-assessment activities Appendix B Solutions to selected questions Appendix C Present value interest factor (PVIF) Appendix D Present value interest factor for an annuity (PVIFA)	743 76 793 793
Glossary References Index	797 817 827



Contents

List of figures and tables	xii	Silaptor 5		
Preface Authors' acknowledgements Publisher's acknowledgements	xv xix xx	Present values, and bond and share valuation	53	
Part I A FRAMEWORK FOR FINANCIAL DECISIONS		 3.1 Introduction 3.2 Measuring Wealth 3.3 Time-value of money 3.4 Financial arithmetic for capital growth 3.5 Present value 	54 54 54 55 57	
Chapter 1		3.6 Present value arithmetic 3.7 Valuing bonds	61 64	
An overview of financial management	3	3.8 Valuing shares: the dividend valuation model3.9 Problems with the dividend growth model	67 69	
 1.1 Introduction 1.2 The finance function 1.3 Investment and financial decisions 1.4 Cash – the lifeblood of the business 1.5 The emergence of financial management 1.6 The finance department in the firm 1.7 The financial objective 1.8 The agency problem 1.9 Managing the agency problem 1.10 Social responsibility and shareholder wealth 1.11 The corporate governance debate 1.12 The risk dimension 	4 5 6 7 8 9 10 12 12 13 14 16	Summary Key points Further reading Useful websites Appendix I: The term structure of interest rates and the yield curve Appendix II: Present value formulae Appendix III: The P:E ratio and the constant dividend valuation model Questions Part II	71 71 72 72 72 75 76 78	
1.13 The strategic dimensionSummaryKey pointsFurther reading	17 19 19 20	INVESTMENT DECISIONS AND STRATEGIES Chapter 4		
Useful websites Questions	20 21	Investment appraisal methods	83	
Chapter 2		4.1 Introduction 4.2 Cash-flow analysis	84 84	
The financial environment 2.1 Introduction 2.2 Financial markets 2.3 The financial services sector 2.4 The London Stock Exchange (LSE) 2.5 Are financial markets efficient? 2.6 Reading the financial pages 2.7 Taxation and financial decisions Summary Key points Further reading Useful websites Appendix: Financial statement analysis	24 24 26 31 33 38 40 40 41 41 41	 4.3 Net present value 4.4 Investment techniques – net present value 4.5 Internal rate of return 4.6 Profitability index 4.7 Payback period 4.8 Accounting rate of return 4.9 Ranking mutually exclusive projects 4.10 Investment evaluation and capital rationing Summary Key points Further reading Appendix I: Modified IRR Appendix II: Multi-period capital rationing and mathematical programming 	85 89 91 93 94 95 96 99 103 104 104	
Questions	50	Questions	109	

Cha	ipter 5		Cha	pter 8	
Pro	ject appraisal – applications	112	Rela	ationships between investments:	
5.1	Introduction	113		folio theory	187
5.2	Incremental cash-flow analysis	113	8.1	Introduction	188
5.3	Replacement decisions	116	8.2	Portfolio analysis: the basic principles	189
5.4	Inflation cannot be ignored	118	8.3	How to measure portfolio risk	190
5.5	Taxation is a cash flow	120	8.4	Portfolio analysis where risk and return differ	193
5.6	Use of DCF techniques	123	8.5	Different degrees of correlation	195
5.7	Traditional appraisal methods	125	8.6	Worked example: gerrybild plc	197
Sum	mary	129	8.7	Portfolios with more than two components	199
	mary points	129	8.8	Can we use this for project appraisal?	
	ner reading	129		some reservations	201
	endix: The problem of unequal lives:	0	Sumi	marv	202
	ter plc	130	1	points	203
	stions	132		er reading	203
			Ques		204
Cha	pter 6		Cha	pter 9	
	estment strategy and process	139		ing the risk premium: the Capital	
6.1	Introduction	140		et Pricing Model (CAPM)	206
6.2	Strategic considerations	140		• • • • • • • • • • • • • • • • • • • •	206
6.3	Advanced manufacturing technology	440	9.1	Introduction	207
C 1	(AMT) investment	143	9.2	Security valuation and discount rates	207
6.4 6.5	Environmental aspects of investment The capital investment process	146 147	9.3	Concepts of risk and return	208
6.6	Post-auditing	152	9.4 9.5	International portfolio diversification	212 215
0.0	i ost-additing		9.5	Systematic risk Completing the model	219
	mary	154	9.7	Using the CAPM: assessing the	213
	points	154	0.7	required return	221
	ner reading	155	9.8	Worked example	226
Ques	stions	156	9.9	The underpinnings of the CAPM	227
			9.10	Portfolios with many components:	
Par	rt III			the capital market line	228
\/ ΛΙ	LUE, RISK AND THE REQUIRED		9.11	How it all fits together: the key relationships	230
			9.12		232
KE	TURN			Testing the CAPM	233
01			9.14		234
Cha	ipter 7		9.15	The Arbitrage Pricing Theory	236
Δns	llysing investment risk	159	9.16	Fama and French's three-factor model	237
				The four- and five-factor models	238
7.1	Introduction	160	9.10	Issues raised by the CAPM: some food for managerial thought	239
7.2	Expected net present value (ENPV):	161			
7.3	Betterway plc Attitudes to risk	161	Sumi		241
7.4	Types of risk	163		points	242
7.5	Measurement of risk	164		er reading	242
7.6	Risk description techniques	168		ndix: Analysis of variance	243
7.7	Adjusting the NPV formula for risk	172	Ques	suons	245
7.8	Risk analysis in practice	174	Cha	pter 10	
7.9	Capital investment options	175		-	
Sum	mary	179		required rate of return	0.47
	points	179	on i	nvestment	247
	ner reading	180	10.1	Introduction	248
	endix: Multi-period cash flows			The required return in all-equity firms: the DGM	248
and i		180	10.3	The required return in all-equity firms:	_
Ques	stions	183	1	the CAPM	252

Part	V		18.5	The 'traditional' view of gearing and the required return	528
STRATEGIC FINANCIAL DECISIONS			18.6	The cost of debt	531
			18.7	The overall cost of capital	533
Char	oter 16		18.8	Worked example: damstar plc	536
Onap	ter 10		18.9	More on Economic Value Added (EVA)	539
Long	յ-term finance	433	18.10	Financial distress	539
16.1	Introduction	434	18.11	Two more issues: signalling and	
16.2	Guiding lights: corporate aims and	101		agency costs	543
	corporate finance	434	18.12	Conclusions	543
16.3	How companies raise long-term finance		Summ	arv	545
	in practice	436	Key points 5		
16.4	Shareholders' funds	436		r reading	545
16.5	How unquoted firms can raise equity			dix: Credit ratings	546
	finance	439	Questi	ons	547
16.6	Worked example: YZ and VCI	443			
16.7	Going public	446	Char	oter 19	
16.8	Equity issues by quoted companies	449			
16.9	Debt instruments: debentures, bonds		Does	capital structure really matter?	551
	and notes	457	19.1	Introduction	552
16.10	Leasing and sale-and-leaseback (SAL)	470	19.2	The Modigliani-Miller message	552
16.11	Islamic finance	472	19.3	MM's propositions	554
Summ	narv	474	19.4	Does it work? Impediments to arbitrage	557
Key po		474	19.5	MM with corporate income tax	558
	er reading	475	19.6	Capital structure theory and the CAPM	561
Quest	<u> </u>	476	19.7	Linking the Betas: ungearing and re-gearing	g 564
4000			19.8	MM with financial distress	565
Char	otor 17		19.9	Calculating the WACC	567
Chap	oter 17		19.10	The Adjusted Present Value Method (APV)	570
Retu	rning value to shareholders:		19.11	Worked example: Rigton plc	571
	lividend decision	480	19.12	Further issues with the APV	572
			19.13		573
17.1	Introduction	481	19.14	3	573
17.2	The strategic dimension	483	19.15	Performance evaluation in a geared firm:	
17.3	The legal dimension	484		The EVA revisited	575
17.4	The theory: dividend policy and firm value	484	Summ	arv	575
17.5 17.6	Objections to dividend irrelevance The information content of dividends:	492	Key po		576
17.0	Dividend smoothing	497		r reading	577
17.7	Worked example	498	1	dix I: Derivation of MM's Proposition II	577
17.7	Alternatives to cash dividends	500		dix II: MM's Proposition III: The cut-off	
17.9	The dividend puzzle	505	1	r new investment	578
17.10	•	507	1	dix III: Allowing for personal taxation:	
17.10	Conclusions		1	s revision	578
Summ	nary	509	Questi		580
Key po		509			
	er reading	509	Chan	oter 20	
	ndix: Home-made dividends	510	Onap		
Quest	ions	512	Acqu	isitions and re-structuring	585
			20.1	Introduction	586
Chap	oter 18		20.2	Takeover activity	587
			20.3	Motives for takeover	592
Capi	tal structure and the required		20.4	Alternative bid terms	598
retur	'n	515	20.5	Evaluating a bid: the expected gains	-
18.1	Introduction	516		from takeovers	600
18.2	Measures of gearing	517	20.6	Worked example: ML plc and CO plc	601
18.3	Operating and financial gearing	522	20.7	The importance of strategy	603
18.4	Financial gearing and risk: Lindley plc	524		The strategic approach	604

Lecturer resources

For password-protected online resources tailored to support the use of this textbook in teaching, please visit www.pearsoned.co.uk/pikeneale




List of figures and tables

List of figures and tables

1.1	The finance function in a large organisation	6	12.1	Payoff lines for shares and share options	
1.2	Cash – the lifeblood of the business	7		in Enigma Drugs plc	304
1.3	The risk-return trade-off	16	12.2	York plc call option	308
1.4	Main elements in strategic planning	18	12.3	York plc put option	309
1.5	Factors influencing the value of the firm	18	12.4	Option and share price movements for	
2.1	Financial markets	24		Bradford plc	313
2.2	Financial markets, institutions, suppliers and users	25	13.1	Financing working capital: the matching approach	333
2.3	Private equity firm	29	13.2	Financing working capital needs: an aggressive	000
2.4	Chart showing possible breakout beyond	20	10.2	strategy	334
۷.٦	resistance line	35	13.3	Yield curves	335
3.1	The relationship between present value of £1	33	13.4	FIRM risk classification system	348
3.1	·	60		· · · · · · · · · · · · · · · · · · ·	
1 1	and interest over time	60	13.5	The risk management process	349
4.1	Investment appraisal elements	86	14.1	Cash conversion cycle	360
4.2	Bale proposal NPV–IRR graph	92	14.2	Helsinki plc working capital strategies	361
4.3	NPV and IRR compared	99	14.3	Optimal level of working capital for a 'relaxed'	
6.1	McKinsey–GE portfolio matrix	141		strategy	363
6.2	Typical progression of product over time	141	14.4	Optimal level of working capital for an	
6.3	Investment strategy	142		'aggressive' strategy	363
6.4	A simple capital budgeting system	148	14.5	The credit management process	367
7.1	Risk profiles	162	14.6	Ordering and debt collection cycle	370
7.2	Risk-averse investor's utility function	162	14.7	The inventory cycle	376
7.3	Variability of project returns	165	14.8	Cash flow activity for main stakeholders	380
7.4	Mean-variance analysis	167	14.9	Miller-Orr cash management model	387
7.5	Sensitivity graph	169	15.1	How hire purchase works	408
7.6	Simulated probability distributions	172	16.1	How an SPV works	460
7.7	How risk is assumed to increase over time	174	17.1	Five-year average dividend growth rates:	
8.1	Equal and offsetting fluctuations in returns	188		FT All-Share companies	483
8.2	Available portfolio risk–return combinations		17.2	The impact of a permanent dividend cut	488
0	when assets, risks and expected returns		17.3	Dividends as a residual	490
	are different	195	18.1	How gearing affects the ROE	528
8.3	The effect on the efficiency frontier of changing	100	18.2	The 'traditional' view of capital structure	531
0.0	correlation	196	19.1	MM's Propositions I and II	557
8.4	Gerrybild's opportunity set	199	19.2	The MM thesis with corporate income tax	560
8.5	Portfolio combinations with three assets	200	19.3	Business and financial risk premia and the	300
9.1	TSR of D.S. Smith vs. FTSE 250 Index 2010–17	200	19.5	· · · · · · · · · · · · · · · · · · ·	564
		209	10.4	required return	
9.2	Specific vs. market risk of a portfolio	209	19.4	Optimal gearing with liquidation costs	567
9.3	The effect of international diversification on	040	20.1	A strategic framework	607
0.4	portfolio risk	213	20.2	Type of acquisition and integrative complexity	612
9.4	The effects of industry and country	044	21.1	Interlocking theories in international economics	659
٥.	diversification on portfolio risk	214	21.2	Flow chart demonstrating a logical approach	
9.5	The characteristics line: no specific risk	216		towards devising a foreign exchange	
9.6	The characteristics line: with specific risk	217		management strategy	664
9.7	The security market line	219	21.3	Illustration of multi-lateral netting	667
9.8	The capital market line	229	21.4	Achieving the swap	678
9.9	The CAPM: the three key relationships	231	22.1	Alternative modes of overseas market entry	690
9.10	Theoretical and empirical SMLs	233	22.2	Exporting vs FDI	693
9.11	Alternative characteristics lines	243	22.3	Classification of firms by extent of operating	
10.1	Risk premiums for activities of varying risk	255		exposure	701
10.2	The Beta pyramid	256	22.4	A simple APV model	715
11.1	Calculating free cash flow (FCF)	285	23.1	Prospect theory	739
11.2	Shareholder value analysis framework	288	A.1	Portfolio combinations with four assets	753
List	of tables				
2.1	Share price information for the retail sector		3.1	Compound interest on £1,000 over five years	
	(selected companies)	39		(at 10%)	55
2.2	Foto-U plc	43	3.2	Present value of a single future sum	60
2.3	Foto-U key ratios	45	4.1	Net present value calculations	90
2.4	Foto-U annual corporate performance report	49	4.2	Why NPV makes sense for shareholders	90

4.3	IRR calculations for Bale proposal	92	12.4	Harlequin plc: call option valuation	321
4.4	Payback period calculation	94	13.1	International comparison of financial	
4.5	Calculation of the ARR on initial capital invested	95		derivative usage	344
4.6	Comparison of various appraisal methods	97	13.2	Examples of risk factors for The Coca-Cola	
4.7	Comparison of mutually exclusive projects	99	10.2	Company	350
			12.2		
4.8	Investment opportunities for Mervtech plc	101	13.3	HSBC risk management and the risk appetite	352
4.9	NPV vs. PI for Mervtech plc	102	14.1	Helsinki plc: profitability and risk of working	
4.10	Modified IRR for Bale	105		capital strategies	362
4.11	Murray plc: planned investment schedule (£000)	106	14.2	Total inventory levels and stockholding periods	375
4.12	Projects accepted based on LP solution	107	14.3	Thorntons plc consolidated statement of	
5.1	Profitability of Ali's project	117		cash flows	381
5.2	Ali plc solution	118	14.4	Mangle Ltd: production and sales (units)	383
	•			• • • • • • • • • • • • • • • • • • • •	303
5.3	The money terms approach	119	14.5	Mangle Ltd: cash budget for six months to	000
5.4	The real terms approach	119		June (£)	383
5.5	Project Tiger 3000 (assuming no capital		15.1	Tax relief on three-year HP contract with	
	allowances)	121		four-year asset lifetime (£)	409
5.6	Casey plc – Tiger 3000 tax reliefs	122	15.2	Hardup plc's leasing analysis	414
5.7	Casey plc – Tiger 3000 with tax relief	122	15.3	The behaviour of the equivalent loan (£m)	415
5.8	Capital investment evaluation methods in		15.4	Interest charges on a lease contract	
0.0	large UK firms	123		(figures in £m)	419
E 0		123	15.5	· •	413
5.9	Firms employing investment appraisal techniques	404	15.5	Changes in tax-allowable lease costs	440
	'always or almost always %'	124		(figures in £m)	419
	Relationship between ARR and IRR	125	15.6	Calculation of the tax savings	420
5.11	Poulter plc cash flows for two projects	130	15.7	Present value of the Buy alternative	421
5.12	Profit projection for CNC milling machine (£000)	137	15.8	Behaviour of a loan at 4% interest	421
6.1	The importance of non-financial factors related		15.9	Profile of lease payments	421
	to strategic investment projects	146	16.1	History of Microsoft common stock splits	456
7.1	Betterway plc: expected net present values	161	17.1	Scottish and Southern Energy plc Financial	.00
7.2		163	17.1		481
	Effects of cost structure on profits (£000)		470	Calendar 2017	
7.3	Snowglo plc project data	165	17.2	Rawdon plc	494
7.4	Project risk for Snowglo plc	166	17.3	Scottish and Southern plc and D.S. Smith plc:	
7.5	UMK cost structure	170		EPS and DPS	498
7.6	Risk analysis in large UK firms	175	17.4	Analysis of a share repurchase	503
7.7	Bronson project payoffs with independent		18.1	Financial data for D.S. Smith plc as at	
	cash flows	181		30 April 2017	522
8.1	Returns under different states of the economy	192	18.2	How gearing affects shareholder returns	
8.2	Calculating the covariance	192		in Lindley plc	526
8.3	Differing returns and risks	194	18.3	How gearing affects the risk of ordinary shares	527
				• •	
8.4	Portfolio risk–return combinations	194	18.4	How gearing can affect share price	528
8.5	Returns from Gerrybild	197	19.1	Key definitions in capital structure analysis	555
8.6	Calculation of standard deviations of returns		19.2	The tax shield with finite-life debt	573
	from each investment	198	19.3	Valuing a geared firm: the three approaches	575
8.7	Calculation of the covariance	198	20.1	Summary of mergers and acquisitions in the	
9.1	How to remove portfolio risk	210		United Kingdom by UK companies	589
9.2	Possible returns from Walkley Wagons	216	20.2	Summary of cross-border mergers,	
9.3	Beta values of selected companies	218		acquisitions and disposals	591
		210	20.2	·	
9.4	Real investment returns by asset class in the	000	20.3	Hawk and Vole	689
	United Kingdom and the United States (% pa)	223	20.4	Mergers and acquisitions in the United Kingdom	
9.5	Real investment returns in the United Kingdom			by UK companies: category of expenditure	600
	and the United States	224	20.5	Strategic opportunities	609
10.1	The dividend return on Whitbread plc		20.6	Pre- and post-bid returns	617
	shares 2007–17	249	20.7	The gains from mergers	618
10.2	Divisional Betas for Whitbread plc	257	20.8	Public vs private equity	633
10.3	The effect of operating gearing (£m)	259	21.1	Net debt of Bunzl plc as at 31 December 2016	651
	,			•	
10.4	Subjective risk categories	260	21.2	Oilex's internal currency flows	668
11.1	Consolidated statement of financial position		21.3	Sterling vs US dollar options	673
	of D.S. Smith plc as at 30 April 2017	273	22.1	Sparkes and Zoltan: project details	698
11.2	EV/EBITDA for companies in carton-board		22.2	Evaluation of the Zoltan project	699
	and corrugated sector	281	22.3	Alternative evaluation of the Zoltan project	699
11.3	D.S. Smith plc: cash flow	286	22.4	The world's 'safest' sovereigns	709
11.4	Cash flow profile for Safa plc	293	22.5	International Airlines Group borrowings at 31	
11.5	Calculation of EVA	294		December 2016	714
			22.1	Usefulness of DCF methods	727
12.1	Option on York plc shares (current price 245p)	306	23.1		121
12.2	Returns on York plc shares and options	308	23.2	Common criticisms of the psychological	
12.3	Valuing a call option in Riskitt plc	315		and rational approaches	738



Preface

We are very excited that our text, already in its third decade, now enters its ninth edition. It is unusual for a text to have such longevity, and there are a host of people who need thanking – our publishers, who continue to support us in our endeavours to produce a contemporary and informative text, academics who recommend the book, and students who purchase the book and use it in their studies.

Corporate finance and the financial world continue to develop and change at a rapid rate, and the dynamic nature of financial markets is evident in movements in share prices and stock indices across the world. The financial crisis that commenced in 2007–8 is still having fundamental repercussions and making headlines, not least in the ongoing debate about the 'correct' level of interest rates. The crisis fully underlines why finance should be widely studied and that the potential consequences of financial decisions need to be understood, both on the upside and the downside. Further, the crisis demonstrates that what happens in finance can have important ramifications for governments and individuals as well as businesses. Risk has always been a key facet of finance and financial markets but now seems to have even greater significance. As a consequence, risk management has risen in prominence.

These considerations reinforce our view that finance should be about developing, explaining and, above all, *applying* key concepts and techniques to a broad range of contemporary management and business policy concerns and challenges. It is becoming more appropriate, certainly at the undergraduate level, to demonstrate the role finance has to play in explaining and shaping business development rather than concentrating on rigorous, quantitative aspects.

The focus of the ninth edition, as in previous ones, is distinctly corporate, examining financial issues from a managerial standpoint. To simplify greatly, we have tried, wherever possible, to present the reader with the question 'OK, but how does this help the managerial decision-maker?' and also to provide a few answers, or at least pointers.

Some might say we should include chapters on other financial issues deemed to have a degree of importance equivalent to those covered here. Yet we believe, as ever, that there is a trade-off between comprehensiveness and manageability. This edition is directed at those issues, which in our experience are regarded as the central issues in finance.

Distinctive features

The ninth edition retains a set of distinctive features, including the following:

- A strategic focus. Students often regard financial management as a subject quite distinct from management and business policy. We attempt to relate the subject to these matters, emphasising the integration of the finance function within the context of managerial decision-making and corporate planning, and to the wider external environment.
- A practical approach. Financial theory increasingly dominates some texts. Theory has its place, and this text covers an appreciable amount; however, we seek to blend theory and practice: to ask why they sometimes differ, and to assess the role of less-sophisticated financial approaches. In other words, we do not elevate theory above common sense and intuition.

- A clear and accessible style. Personal experience and feedback suggest that much of our target readership prefers a more descriptive, rather than heavily mathematical, approach but appreciates worked examples and illustrations. There is a place for formulae, proofs and quantitative analysis; however, where possible, an alternative narrative explanation is provided.
- An international perspective. Although emanating from the United Kingdom, our text
 continues to use, where appropriate, examples drawn from other regions and countries, especially mainland Europe and the United States.

Teaching and learning features

A range of teaching and learning features is provided, including the following:

- Mini case studies. Topical cameos, applying financial management principles to well-known companies, are presented at the start of chapters and elsewhere within the text.
- *Learning objectives*. Specified at the outset of each chapter, these highlight what the reader should achieve in terms of concepts, terminology and skills.
- *Worked examples.* Integrated throughout the text to illustrate the key principles.
- Extracts from the press. Each chapter includes articles mainly from the Financial Times
 and The Economist but also includes other media, focusing on key issues addressed
 in the chapter.
- *Key revision points.* Provided at the end of each chapter to summarise the main concepts covered.
- Annotated further reading. At the end of each chapter, a number of key books and articles are suggested to offer additional perspectives and enable subjects to be studied in more depth. Full details of all books and articles are given in the References at the end of the text.
- A quick reference *glossary* of simple definitions.

Assessment features

Flexible study and assessment is facilitated by a variety of activities:

- Self-assessment activities (SAAs). These include both short questions and simple numerical exercises designed to reinforce a point made in the text or to encourage the reader to pursue a particular line of thought. Questions are inserted in the text at appropriate points, and the answers are packaged together at the end of the text in Appendix A.
- Questions. These test a mix of numerical, analytical and descriptive skills, offering a spread of difficulty. A selection of solutions is also provided in Appendix B at the end of the text, making these suitable for self-assessment, tutorial or examination purposes.
- Practical assignments. These provide the opportunity to look beyond the confines of the text to consider the application of concepts to a company or organisation, or to published financial reports and data, and are suitable where group or individually assessed coursework is set.

Readership

The text has proved successful both for newcomers to finance and also for students with a prior knowledge of the subject. It is particularly relevant to undergraduate, MBA and other postgraduate and post-experience courses in corporate finance or financial management. Students seeking a professionally accredited qualification will also find it especially relevant to the financial management papers of the Association

of Chartered Certified Accountants, Institute of Chartered Secretaries and Administrators, Certified Diploma in Finance and Accounting, Chartered Institute of Management Accountants, and the Institute of Chartered Accountants in England and Wales.

Changes to the ninth edition

As with previous editions, our revisions are based on extensive market research, including reviewers' questionnaires and direct feedback from adopters and users. Feedback, while always interesting and helpful, was sometimes contradictory. Hopefully, we have achieved a balance between academic rigour and practical application.

In preparing this edition, we have battled with two opposing forces. We wanted to avoid expanding the text to an unmanageable size, yet we have been aware of several gaps in our coverage in previous editions, and the need for 'infill'.

The main changes to this edition in structure and in content are summarised here.

Structural changes

In the ninth edition, there is more discussion on topics related to capital structure, risk and return, asset pricing, and behavioural finance. We have built on this from the eighth edition and further extended the discussions on risk management, capital structure theories and empirical evidence, recent examples of acquisitions and restructuring, real option and Islamic finance in the ninth edition.

In pursuing the suggested changes, we have made many changes to different parts of the text. Specific attention is placed on updating financial and accounting data, removal of tired text and inclusion of fresh discussion in some chapters; updated articles from the *Financial Times* and other print and online media; inclusion of the findings of newly published research papers in relevant areas in each chapter; updates of some of the real-world examples; and inclusion of discussion on relevant recent changes in financial theory and practice.

Introduction of new author: Perhaps the most notable change in the ninth edition is the introduction of a new third author to the text. Saeed Akbar is Professor in Accounting and Finance at the University of Hull. He has extensive experience of teaching undergraduate and postgraduate accounting and finance modules in the United Kingdom and abroad. His main research areas cover the relationship between accounting information and stock prices, corporate governance and risk, empirical finance, performance measurement and accounting regulation.

We 'older hands' look forward to a long and productive working relationship with our new partner.

Structure and outline

An outline of the text is given here; however, a further description of the purpose and content of each section is given in the introduction to each.

Part I considers the underlying framework for corporate financing and investment decisions; key aspects of this part are the financial objectives of business, the financial environment within which firms operate, the time-value of money and the concept of value.

Part II addresses investment decisions and strategies within firms. Emphasis is placed on evaluation procedures, including treatments of taxation, inflation and capital rationing. Because, in practice, investment decision-making often bears little relationship to the theoretical approaches outlined in some texts, we persist in our attempt to promote an understanding of the practical evaluation of investment decisions by firms.

The importance of value, risk and the expected rate of return are examined in Part III, with six chapters devoted to this theme. Here we consider the investment project in isolation, including the rapidly developing and exciting field of options analysis. Other chapters view risk and return more from a shareholder perspective. Fundamental to this section are the rate of return on investment required by shareholders and the valuation of the enterprise.

Part IV discusses the short-term financing decisions and policies for acquiring assets. It covers treasury and working capital management.

Part V addresses long-term strategic financing and policy issues. What are the main sources of finance? How much should a company pay in dividends? How much should it borrow? The culminating chapter focuses on corporate restructuring, with particular reference to acquisitions.

Part VI examines international financial management issues. It explains the operation of the foreign currency markets and how firms can hedge against adverse foreign exchange movements, and sets out the principles underpinning firms' evaluation of foreign investment decisions.

A concluding chapter reviews developments in corporate finance, with specific focus on market efficiency and behavioural finance.

Authors' acknowledgements

All textbooks include 'acknowledgements' but, on reflection, this seems too weak a word to use when assistance has so often been so freely given. *Roget's Thesaurus* offers as a synonym, 'the act of admitting to something', suggesting rather grudging recognition!

Our recognition of the wide range of people and organisations is anything but grudging. We extend our warm appreciation of the helpful comments provided by you over the years, and also for consent to use your material.

To the ever-lengthening roll of honour, we wish to add the following names and organisations, whom we sincerely hope will be happy to be associated with our efforts:

John Ward – Dealogic

Andrew Carr - CIMA

Janine of the Barclays Capital Equity-Gilt Study Team

Patrick Barber – Bradford University

Kathy Grieve - Birmingham City University

Ahmed El-Masry – University of Plymouth

Christopher Brown - JPMorgan Cazenove

Patrick McColgan – Aberdeen University

Himanshu Dubey

Andrew Barfield

Maxim Kakareka

Professor Colin Mason - University of Strathclyde

Professor Andrew Marshall – University of Strathclyde

Sue Lane

Peter Blankenhorn - E.On AG

Andrew Naughton-Doe – Corus UK plc

Pat Rowham - LBS

Peter Aubusson – D.S. Smith plc

Sue Cox – BAA plc

ASJR Ramsay – International Power plc

'Sarah' at British Airways plc

Jane Lanyon – Thorntons plc

Ian Lomas - DTI

Ian Patterson - HM Customs & Excise

As ever, we apologise for any omissions.

Finally, we are especially grateful to the ever-patient, ever-tolerant editorial staff at Pearson Education, and to the anonymous contributors to the market research conducted by the publisher. We hope that you will agree that your comments have led to an improvement in the quality of the final product. Naturally, as ever, we claim sole responsibility for any remaining errors.

Richard Pike, University of Bradford Bill Neale, Bournemouth University Saeed Akbar, Professor in Accounting and Finance, University of Hull Philip Linsley, University of York



Publisher's acknowledgements

We are grateful to the following for permission to reproduce copyright material:

Figures

Figure 3.3 after YieldCurve.com, Reproduced with permission of YieldCurve.com. © Moorad Choudhry 2015; Figure 9.1 from D.S. Smith Annual Report 2017, D.S. Smith p. 6; Figure 9.4 adapted from The Increasing Importance of Industry Factors, Financial Analysts Journal, Sep/Oct, Figure 4c, p. 51 (Cavaglia, S., Brightman, C., & Aked, M. 2000), Copyright 2000, CFA Institute. Reproduced and republished with permission from CFA Institute. All rights reserved; Figure 13.4 from A structured approach to Enterprise Risk Management and the Requirements of ISO 31000, Institute of Risk Management (Airmic/Alarm/IRM 2010) p. 14; Figure 13.5 adapted from A structured approach to Enterprise Risk Management and the Requirements of ISO 31000, Institute of Risk Management (Airmic/Alarm/IRM 2010) p. 9; Figure 13.5 adapted from BS ISO 31000:2009, Risk management – Principles and guidelines, British Standards Institution (2009), Permission to reproduce extracts from British Standards is granted by BSI Standards Limited (BSI). No other use of this material is permitted. British Standards can be obtained in PDF or hard copy formats from the BSI online shop: http://www. bsigroup.com/Shop; Figure on page 462 from the return of securitisation: Back from the dead by The Economist. Copyright © by The Economist, 11 January 2014. Reproduced by permission of The Economist; Figure 17.1 from Equity Gilt Study 2013, 58th ed., Barclays (2013) Figure 11, p. 78; Figure on page 508 Credit Suisse Global Investment Returns Yearbook 2011. Contact London Business School at prowham@london.edu., p. 17; Figure on page 536 from E.ON Annual Report 2016.

Tables

Table 2.1 from Share price information for the retail sector, Financial Times, 01/07/2014, © The Financial Times Limited. All Rights Reserved; Table 6.1 from Strategic capital investment decisionmaking: A role for emergent analysis tools?: A study of practice in large UK manufacturing companies, British Accounting Review, Vol. 38(2), pp. 149–173 (Alkaraan, F. & Northcott, D. 2006); Table 7.6 adapted from A longditudinal survey on capital budgeting practices, Journal of Business Finance and Accounting, Vol. 23(1), pp. 79-92 (Pike, R. 1996); Table 7.6 adapted from Strategic capital investment decisionmaking: A role for emergent analysis tools?: A study of practice in large UK manufacturing companies, British Accounting Review, Vol. 38(2), pp. 149-173 (Alkaraan, F. & Northcott, D. 1996); Table 9.3 from Elroy Dimson and Paul Marsh (Eds), Risk Measurement Service, London Business School, January March 2014; Table 9.4 from Centre for Research into Security Prices (CRSP), Barclays Research, Equity Gilt Study, 2016, Used with permission from the Barclays Bank PLC; Table 9.5 from Centre for Research into Security Prices (CRSP), Barclays Research, Equity Gilt Study, 2016, Used with permission from the Barclays Bank PLC; Table 10.1 from Whitbread plc, Annual Report/Thomson Reuters Datastream; Table 11.1 from D.S. Smith plc Annual Report 2017; Table 11.2 from https://www.gurufocus.com, 27 July 2017; Table 11.3 from D.S. Smith plc Annual Report 2017; Table 17.3 from Respective company Annual Reports; Table 18.1 from D.S. Smith plc, Annual Report, 2017; Tables 20.1, 20.2 from Office for National Statistics, First Release, March 2014, Source: Office for National Statistics licensed under the Open Government License v.2.0.; Table 20.4 adapted from Office for National Statistics, First Release, March 2014, Source: Office for National Statistics licensed under the Open Government License v.2.0; Table 21.1 from Bunzl plc, Annual Report 2016, p. 117; Table 21.2 from The Times, 29/08/2007, © The Times/NI Syndication; Table on page 679 from The Times, 29 August 2007. © The Times/NI Syndication.

Text

Extract on page 5 adapted from The key to industrial capitalism: limited liability by The Economist. Copyright © 31 December 1999. Reproduced by permission of The Economist; Extract on page 23 from Copyright Guardian News & Media Ltd 2018; Extract on page 30 from Mooney, A. (2016) Fund houses take on banks over lending. Financial Times, 2 September. © The Financial Times Limited 2018. All rights reserved; Extract on page 37 from Authers, J. (2014) It's true! The FT - and social media - really do move markets. Financial Times, 3 January. © The Financial Times Limited 2018. All rights reserved; Extract on page 53 from Authers, J. (2010) The fatal attraction of profits and share prices. Financial Times, 30 October. © The Financial Times Limited 2018. All rights reserved; Extract on page 66 adapted from Neckandneck rally for US stocks and bonds, Financial Times, 04/03/2014, 24 (Mackenzie, M.), © The Financial Times Limited. All Rights Reserved; Box on page 75 from Short View: US yield curve, Financial Times, 22/02/2010 (Authers, J.); Extract on page 83 from Manson, K. (2013) Portrait of a frontier investor. Financial Times, 30 October. © The Financial Times Limited 2018. All rights reserved; Extract on page 85 from © The Financial Times Limited 2018. All rights reserved; Extract on page 96 from Nicolaou, A.; Fontanella-Khan, J.; Samson, A.; Hook, L. (2017) Amazon agrees to buy Whole Foods for \$13.7bn. Financial Times, 16 June. © The Financial Times Limited 2018. All rights reserved; Extract on page 112 from Williams, A. (2017) Space — the final frontier for investors. Financial Times, 17 March. © The Financial Times Limited 2018. All rights reserved; Extract on page 116 from Thomas, N. (2017) EnQuest's North Sea Kraken field starts producing. Financial Times, 26 June. © The Financial Times Limited 2018. All rights reserved; Extract on page 122 from Mance, H. and Stacey, K. (2013) Please restore strikeout online. Midnight embargo Anger as no-tax Company wins mobile deal. Financial Times, 13 May. © The Financial Times Limited 2018. All rights reserved; Extract on page 139 from Bland, B. (2016) Hong Kong Disneyland plans \$1.4bn upgrade. Financial Times, 22 November. © The Financial Times Limited 2018. All rights reserved; Extract on page 142 from McGee, P. (2017) VW faces biggest action in diesel saga in Europe. Financial Times, 13 June. © The Financial Times Limited 2018. All rights reserved; Extract on page 159 from Johnson, L. (2013) We all lose if failure is punished too harshly. Financial Times, 12 November. © The Financial Times Limited 2018. All rights reserved; Extract on pages 176-177 from Butler, N. (2017) Life in the post-Opec era. Financial Times, 5 June. © The Financial Times Limited 2018. All rights reserved; Extract on page 187 Thompson, J. (2017) Netwealth benefits from rise in UK and international equities. Financial Times, 3 June. © The Financial Times Limited 2018. All rights reserved; Extract on page 196 from Grant, J. (2013) Keeping the family fortune relatively intact. Financial Times, 22 September. © The Financial Times Limited 2018. All rights reserved; Extract on page 201 Bang, N.P and Sakaldeepi, K. (2013) Concentration: the case for putting all your eggs in one basket. Financial Times, 29 September. © The Financial Times Limited 2018. All rights reserved; Extract on page 206 from Copyright Guardian News & Media Ltd 2018; Extract on A01_PIKE4062_08_SE_FM.indd 20 27/04/15 11:50 AM Publisher's acknowledgements xxi page 212 adapted from Too many stocks spoil the portfolio, Financial Times, 13/04/2013, p. 7 (Smith, T.); Extract on page 215 from De Ramos, R.R. (2017) Heavy exposure to domestic assets divides US advisers. Financial Times, 22 June. © The Financial Times Limited 2018. All rights reserved; Extract on page 220 from Gordon, M. (2010) Risk-free status of government bonds comes under scrutiny. Financial Times, 7 January. © The Financial Times Limited 2018. All rights reserved; Extract on page 234 adapted from The problem for active managers, Financial Times, 30/04/2012, p. 6 (Skypala, P.); Extract on pages 232-233 from Skypala, P. (2012) The problem for active managers. Financial Times, 29 April. © The Financial Times Limited 2018. All rights reserved; Extract on pages 240–241 from Pooler, M. (2017) Akzo faces tough battle after fending off PPG. Financial Times, 4 June. © The Financial Times Limited 2018. All rights reserved; Extract on page 241 from Sony: ghosts in the machine. Financial Times, 1 May. © The Financial Times Limited 2018. All rights reserved; Extract on pages 253-254 from Financial Times, 24 March 2003. © Financial Times, and updated August 2017; Box on pages 253-254 from Counting the cost, Financial Times, 24/03/2003 (Lex Column); Extract on page 270 adapted from Candy Crush game developer seeks \$7.6bn valuation in IPO, Financial Times, 13/03/2014, p. 15 (Cookson, R. & Davies, S.); Extract on page 258 from Jacobs, R. (2011) Whitbread smells self-service success. Financial Times, 3 March. © The Financial Times Limited 2018. All rights reserved; Extract on page 264 from Kavanagh, M. (2014) Water operators hit by Ofwat's demands. Financial Times, 27 January. © The Financial Times Limited 2018. All rights reserved; Extract on page 270 from Bullock, N. and Kuchler, H. (2017) Snapchat owner closes up 44% for \$28.3bn valuation. Financial Times, 3 March. © The Financial Times Limited 2018. All rights reserved; Extract on page 274 from Stacey, K. (2016) European utilities slash asset valuations. Financial Times, 22 May. © The Financial Times Limited 2018. All rights reserved; Extract on page 276 Hook, L. (2017) Uber registers \$2.8bn loss in 2016 expansion drive. Financial Times, 15 April. © The Financial Times Limited 2018. All rights reserved; Extract on page 280 Johnson, M. (2017) Cookie-cutter approach to value investing is a mistake. Financial Times, 7 February. © The Financial Times Limited 2018. All rights reserved; Box on page 281 adapted from Cashmere if you can, Financial Times, 10/07/2013, p. 10 (Lex Column), © The Financial Times Limited. All Rights Reserved; Extract on page 287 from Social networks Lex column: Social network valuation. Financial Times, 16 February 2011. © The Financial Times Limited 2018. All rights reserved; Extract on page 289 from Mauboussin, M. and Rappaport, A. (2012) End short-term financial reporting fudges. Financial Times, 31 May. © The Financial Times Limited 2018. All rights reserved; Box on pages 286–287 from Social guess working, Financial Times, 14/02/2011 (Lex); Box on pages 289-290 adapted from End short-term financial reporting fudges, Financial Times, 31/05/2012, p. 9 (Mauboussin M. & Rappaport, A.); Extract on page 295 from Moules, J. (2013) The Godrej Group: Good-quality products can be made for low earners. Financial Times, 11 June. © The Financial Times Limited 2018. All rights reserved; Extract on page 302 from Johnson, M. (2017) The one cheap thing in financial markets today. Financial Times, 12 June. © The Financial Times Limited 2018. All rights reserved; Extract on pages 309-310 from Meyer, G. (2015) Hedging pressure set to sap oil prices. Financial Times, 13 July. © The Financial Times Limited 2018. All rights reserved; Box on pages 317-318 adapted from Is it better to play it safe or to place bets that risk bankruptcy? Financial Times, 11/12/2013, p. 11 (Kay, J.), © The Financial Times Limited. All Rights Reserved; Box on page 319 adapted from Brussels to probe UK nuclear power plant deal, Financial Times, 12/12/2013, p. 3 (Chazan, G. & Barker, A.), © The Financial Times Limited. All Rights Reserved; Extract on page 322 from Column, L. (2014) BP in Russia: options. Financial Times, 10 July, p. 12. © The Financial Times Limited 2018. All rights reserved; Box on page 329 from Annual Report 2013, D.S. Smith plc (2013) pp. 32–33; Extract on page 336 from Milne, R. (2010) Crisis alters corporate treasurers' risk outlook. Financial Times, 2 September. © The Financial Times Limited 2018. All rights reserved; Extract on page 339 from Blas, J. and Farrell, G. (2010) Hedging helps foodmakers through uncertainty. Financial Times, 13 August. © The Financial Times Limited 2018. All rights reserved; Extract on page 349 from corporate reputations are fleeting, thankfully. Financial Times, 19 April. © The Financial Times Limited 2018. All rights reserved; Box on page 342 adapted from Oil groups and utilities grab bigger share of airline hedging, Financial Times, 29/08/2013, p. 19 (Makan, A.), © The Financial Times Limited. All Rights Reserved; Extract on

pages 346-347 from Flood, C. (2010) Futures trading keeps pace. Financial Times, 17 August. © The Financial Times Limited 2018. All rights reserved; Extract on page 355 from Invoice payments: late fines. Financial Times, 12 August. © The Financial Times Limited 2018. All rights reserved; Extract on page 358 from Invoice payments: late fines. Financial Times, 12 August. © The Financial Times Limited 2018. All rights reserved; Extract on page 360 from Gordon, S. (2016) Top 1,000 European companies improve use of working capital. Financial Times, 24 July. © The Financial Times Limited 2018. All rights reserved; Box on page 358 adapted from Study warns of threat to shipping container groups, Financial Times, 25/03/2014, p. 14 (Hale, T.), © The Financial Times Limited. All Rights Reserved; Box on page 365 adapted from You can have too much of a good thing, Financial Times, 05/02/2011, p. 30 (Moules, J.); Box on A01_ PIKE4062_08_SE_FM.indd 21 27/04/15 11:50 AM page 371 from http://www. promptpaymentcode.org.uk/; Extract on page 372 from Bounds, A. (2016) A mission to fund the founders. Financial Times, 4 October. © The Financial Times Limited 2018. All rights reserved; Extract on page 372 from Federation of Small Businesses, press release, 31 January 2014, updated on 12 July 2017; Extract on page 374 from Plimmer, G. (2017) Carillion fights for survival after share price crash. *Financial Times*, 13 July. © The Financial Times Limited 2018. All Rights Reserved; Extract on pages 401–402 from Federation of Small Businesses, press release, 9 September 2013 (www.fsb.org.uk); Box on page 406 adapted from Invoice finance helps visionary businesses see their future, The Telegraph, 07/02/2014 (White, A.), copyright © Telegraph Media Group Limited 2014; Extract on pages 412-413 from Burgess, K. and Agnew, H. (2016) Accounting's big shake-up to bring more transparency. Financial Times, 20 January. © The Financial Times Limited 2018. All rights reserved; Extract on page 433 from Burgess, K. and Agnew, H. (2016) Accounting's big shake-up to bring more transparency. Financial Times, 20 January. © The Financial Times Limited 2018. All rights reserved; Extract on page 440 adapted from Cream of Devon, The Economist, 02/11/2013, © The Economist Newspaper Limited, London; Extract on page 441 from Enterprise Investment Partners (www.enterprise-ip.com); Extract on pages 441-442 from Bounds, A. (2016) Octopus to pull out of further EIS investments. Financial Times, 13 May. © The Financial Times Limited 2018. All rights reserved; Extract on page 446 from Greenhalgh, H. (2017) Should you invest in Britain's ideas factory?. Financial Times, 14 July. © The Financial Times Limited 2018. All rights reserved; Extract from page 449 from Evans, J. (2017) Start-up property portal on the Market seeks London IPO. Financial Times, 4 August. © The Financial Times Limited 2018. All rights reserved; Extract on page 451 from Hollinger, P. (2017) Cobham raises around £500m in latest rights issue. Financial Times, 5 May. © The Financial Times Limited 2018. All rights reserved; Box on page 453 from Listings worth \$8bn lined up in IPO flurry, Financial Times, 19/02/2014 (Chassany, A. & Wigglesworth, R.), © The Financial Times Limited. All Rights Reserved; Extract on page 454 from www.rsagroup.com; Extract on page 462–463 from Platt, E. (2017) AT&T banks \$22.5bn in corporate bond sale. Financial Times, 28 July. © The Financial Times Limited 2018. All rights reserved; Extract on pages 468–469 from From Money will find a way. The Eurobond's 50th birthday has lessons for governments about how not to regulate finance by The Economist, Copyright © by The Economist, 6 July 2013. Reproduced by permission of The Economist; Box on page 470 from Unilever blazes sustainable trail with £250m 'green bond', Financial Times, 20/03/2014 (Daneshkhu, S. & Bolger, A.), © The Financial Times Limited. All Rights Reserved; Extract on page 474 from King, J. (2017) Sukuk surge masks problems for asset class; Extract on page 480 from Ralph, O. (2017) RSA's Stephen Hester hits out at critics of dividend policy. Financial Times, 2 August. © The Financial Times Limited 2018. All rights reserved; Extract on pages 481-482 Ralph, O. (2017) RSA's Stephen Hester hits out at critics of dividend policy. Financial Times, 2 August. © The Financial Times Limited 2018. All rights reserved; Extract on page 488 from Lewin, J. (2016) Rolls-Royce: first divi cut in 24 years. Financial Times, 12 February. © The Financial Times Limited 2018. All rights reserved; Box on page 484 adapted from Nokia slides after passing on dividend, Financial Times, 25/01/2013 (Stevenson, A.); Box on pages 497-498 adapted from Costco – question of balance, Financial Times, 19/11/2012, p. 14 (Lex Column); Extract on page 501 from Smith, A. (2013) Vodafone's special payout poised to bolster dividend payments in UK to record £100bn. Financial Times, 21 October. © The Financial Times Limited 2018. All rights reserved; Box on page 502 adapted from Dividend reinvestment: scrips and drips, Financial Times, 27/10/2012, p. 9 (Eley, J.); Extract on page 503 from Shellock, D. (2013) Share buybacks could provide equity inspiration. Financial Times, 21 August. © The Financial Times Limited 2018. All rights reserved; Extract on page 504 from Khan, M. (2017) Diageo announces £1.5bn share buy-back. Financial Times, 27 July. © The Financial Times Limited 2018. All rights reserved; Extract on page 505 from Hume, N. (2017) Rio Tinto delivers bumper payout for investors. Financial Times, 2 August. © The Financial Times Limited 2018. All rights reserved; Extract on page 506 from Ralph, O. (2017) Direct Line raises dividend as pre-tax profits beat estimates. Financial Times, 1 August. © The Financial Times Limited 2018. All rights reserved; Box on xxii Publisher's acknowledgementsA01_PIKE4062_08_SE_ FM.indd 22 27/04/15 11:50.

Box on pages 507-508 from Where dividends fit in the financial puzzle, Financial Times, 05/03/2011 (Authers, J.); Extract on page 515 from Ralph, O. (2017) Direct Line raises dividend as pre-tax profits beat estimates. Financial Times, 1 August. © The Financial Times Limited 2018. All rights reserved; Extract on page 519 from Cotterill, J. (2015) A history of leverage and the mining industry, 2010-2015. Financial Times, 28 September. © The Financial Times Limited 2018. All rights reserved; Extract on page 521 from Platt, E. (2017) Why investors downplay US debt binge risks. Financial Times, May 23. © The Financial Times Limited 2018. All rights reserved; Extract on pages 532–533 from Weinland, D. (2017) Asian perpetual bond market fizzes to life. Financial Times, 7 June. © The Financial Times Limited 2018. All rights reserved; Extract on page 533 from Indap, S. (2017) Private equity frets as Congress eyes interest cost deduction. Financial Times, 25 January. © The Financial Times Limited 2018. All rights reserved; Extract on page 542 from Thomas, N. (2017) Seadrill warns on 'substantial' losses as bankruptcy fears mount. Financial Times, 4 April. © The Financial Times Limited 2018. All rights reserved; Extract on page 551 from Harford, T. (2013) A theorem fit to terrify bankers. Financial Times, 9 March. © The Financial Times Limited 2018. All rights reserved; Extract on pages 566–567 from Smith, R; Hume, N. and Sheppard, D. (2017) Noble Group investors brace for heavy losses as bond prices fall. Financial Times, 22 May. © The Financial Times Limited 2018. All rights reserved; Extract on pages 569-570 from Klein, Matthew C. (2015) Jawbone debunks Modigliani-Miller. When's the crash?. Financial Times, 21 May. © The Financial Times Limited 2018. All rights reserved; Extract on page 586 from Fontanella-Khan, J. (2017) Buffett buys Texas utility to transform US energy group. Financial Times, 7 July. © The Financial Times Limited 2018. All rights reserved; Extract on page 589 from Vina, G. (2017) Cost of pharma M&A deals doubles since 2015. Financial Times, 4 January. © The Financial Times Limited 2018. All rights reserved; Extract on pages 593-594 from Shotter, J. (2013) Corporate strategy: Swatch fills gap in portfolio with purchase of Harry Winston. Financial Times, 21 January. © The Financial Times Limited 2018. All rights reserved; Extract on page 594 from Ralph, O. (2017) prudential merger of UK businesses opens way to a sale. Financial Times, 10 August. © The Financial Times Limited 2018. All rights reserved; Extract on page 594 from Ahmed, M. and Massoudi, A. (2017) Southampton FC acquired by China's Gao family. Financial Times, 14 August. © The Financial Times Limited 2018. All rights reserved; Extract on page 595 from Wigglesworth, R. (2017) Janus Henderson Investors: when Andrew met Dick. Financial Times, 12 June. © The Financial Times Limited 2018. All rights reserved; Extract on page 600 from Fontanella-Khan, J. (2017) Westar and Great Plains utilities agree revised merger. Financial Times, 10 July. © The Financial Times Limited 2018. All rights reserved;

Extract on page 605 from Santander/Popular: marriage of convenience. Financial Times, 7 June. © The Financial Times Limited 2018. All rights reserved; Box on page 608 after Better ways to play the merger mania, Financial Times, 03/08/2013, p. 6 (Eley, J.), © The Financial Times Limited. All Rights Reserved; Box on pages 621–622 adapted from Marrying in haste, Financial Times, 12/04/2000 (Skapinker, M.); Extract on page 622 from Massoudi, A. (2014) M&A deal failure at highest since 2008. Financial Times, 19 October. © The Financial Times Limited 2018. All rights reserved; Box on page 625 Publisher's acknowledgements xxiii A01_PIKE4062_08_SE_FM.indd 23 27/04/15 11:50 AM adapted from Apollo Tyres skids 24% on Cooper deal fears, Financial Times, 14/06/2013, p. 18 (Chilkoti, A.), © The Financial Times Limited. All Rights Reserved; Box on pages 626-627 adapted from wheels to deals for software sales chief, Financial Times, 20/03/2014, p. 3 (Smedley, T.), © The Financial Times Limited. All Rights Reserved; Extract on page 632 from Espinoza, J. (2017) Guy Hands seeks \$3.4bn for fresh buyout fund. Financial Times, 8 August. © The Financial Times Limited 2018. All rights reserved; Box on page 643 adapted from Currencies: Hedging your bets, Financial Times, 31/05/2012, p. 9 (Hunter, M.); Box on page 659 adapted from To hedge or not to hedge, Financial Times, 01/04/2013, p. 15 (Bollen, B.); Extract on pages 649-650 from Ahmed, M; Blitz, R. and Stafford, P. (2017) English Premier League faces loss after currency own goal. Financial Times, 14 April. © The Financial Times Limited 2018. All rights reserved; Extract on page 656 from Blitz, R. (2017) Rebound in pound prompts revival in hedging. Financial Times, 14 May. © The Financial Times Limited 2018. All rights reserved; Extract on page 660 from Blitz, R. (2017) UK companies use pound strength to hedge forex risk. Financial Times, 16 May. © The Financial Times Limited 2018. All rights reserved; Extract on page 661 from Samson, A. (2017) Morgan analysts boost euro forecast; see currency at \$1.18 by year-end. Financial Times, 5 June. © The Financial Times Limited 2018. All rights reserved; Box on page 670 adapted from Europe's leaders warn currency volatility could harm the recovery, Financial Times, 17/03/2014, p. 2 (Strauss, D.), © The Financial Times Limited. All Rights Reserved; Extract on page 676 from Crooks, E. (2017) US producers build up sales hedges as oil falls. Financial Times, 27 March. © The Financial Times Limited 2018. All rights reserved; Extract on page 683 from Massoudi, A; Weinland, D. and Fontanella Khan, J. (2016) Taste remains for the big cross-border deal. Financial Times, 29 September. © The Financial Times Limited 2018. All rights reserved; Extract on page 685 from Nicolaou, A. (2017) Aldi and Lidl step up battle with US grocers. Financial Times, 3 July. © The Financial Times Limited 2018. All rights reserved; Extract on page 686 from Romei, V. (2016) Record high merger and acquisition deals in Italy. Financial Times, 23 March. © The Financial Times Limited 2018. All rights reserved; Box on page 687 after Nissan gears up to build cars in Nigeria, Financial Times, 10/10/2013, p. 14 (Foy, H. & Blas, J.), © The Financial Times Limited. All Rights Reserved; Extract on page 690 from Mundy, S. and Fontanella Khan, J. (2016) Walmart shops for stake in Indian ecommerce leader Flipkart. Financial Times, 27 September. © The Financial Times Limited 2018. All rights reserved; Box on page 709 adapted from \$4bn Cnooc debt issue breaks Chinese records, Financial Times, 04/05/2013, p. 20 (Wagstly, S.), © The Financial Times Limited. All Rights Reserved; Extract on page 719 from Copyright Guardian News & Media Ltd 2018; Box on page 721 adapted from More respect for behavioural studies, Financial Times, 03/01/2010 (Grene, S.), © The Financial Times Limited. All Rights Reserved; Extract on page 725 from Sullivan, C. and Megaw, N. (2017) Compass Group unveils £1bn special dividend. Financial Times, 10 May. © The Financial Times Limited 2018. All rights reserved; Box on page 731 adapted from No more rules: a physicist argues that time is the only constant, Financial Times, 25/05/2014, p. 9 (Tett, G.); Extract on page 733 from Marriage, M. (2017) Baillie Gifford plans to use AI to improve fund performance. Financial Times, 14 August. © The Financial Times Limited 2018. All rights reserved; Extract on page 735 from Love, B. (2016) Success with money is in the mind. Financial Times, 16 June. © The Financial Times Limited

xxvi Publisher's acknowledgements

2018. All rights reserved; Extract on page 739 from Authers, J. (2017) Adaptive Markets, by Andrew Lo — emotional investment theory. *Financial Times*, 24 April. © The Financial Times Limited 2018. All rights reserved; Box on page 749 adapted from Wanted: new model for markets, *Financial Times*, 29/09/2009 (Authers, J.); Box on page 750 adapted from Decoding the psychology of trading, *Financial Times*, 16/07/2010 (Mackiintosh, J.); Box on page 758 from Managing risk is the main task ahead, *Financial Times*, 03/01/2010 (Grene, S.); Box on page 759 adapted from Orthodox economists have failed their own market test, *The Guardian*, 20/11/2013 (Milne, S.), Copyright Guardian News & Media Ltd 2013.

In some instances we have been unable to trace the owners of copyright material, and we would appreciate any information that would enable us to do so.



A FRAMEWORK FOR FINANCIAL DECISIONS

Business financial decisions are not made in a vacuum. An 'obvious' decision may often have to be tempered by an appreciation of the restrictions imposed by the prevailing environment. Although it is beyond the scope of this text to consider the full social, political and economic complexity of the financial decision-making context, we provide an overview of the key features of the UK financial and economic system. A sound grasp of the framework for financial decisions is essential if the reader is to appreciate fully the issues discussed in subsequent chapters.

Part I introduces the scope and the fundamental concepts of financial management. Chapter 1 provides a broad picture of the subject and the important role it plays in business. It examines the nature of financing and investment decisions, the role of the financial manager and the fundamental objective for corporate financial management. This leads on, in Chapter 2, to consideration of the financial and tax environment in which businesses operate. Particular attention is devoted to the characteristics and operation of the London Stock Exchange, which provides a barometer of the success of financial decisions via the market's valuation of the company's shares. The extent to which any market can provide 'accurate' valuations is also considered.

Central concepts in financial management are the time-value of money and present value, which are discussed in Chapter 3. The chapter also provides an understanding of the valuation of bonds and shares. Concepts of value and its measurement play important roles in subsequent chapters, where investment, financing and other key decisions are discussed.

- 1 An overview of financial management 3
- 2 The financial environment 23
- 3 Present values, and bond and share valuation 53





An overview of financial management

Working for shareholders

Tesco and Unilever are two well-known major companies. Like many other successful corporations, they share the same primary focus on shareholder value:

Our model of long-term shareholder value creation has been successful and remains as valid as ever.

(Unilever 2016 Annual Report)

Everything we are doing reflects my determination to deliver shareholder value, an appropriate balance between investing for future growth, and delivering sustainable returns for our shareholders.

(Tesco 2013 Annual Report)

Sources: http://www.tescoplc.com, https://www.unilever.com/investor-relations/

Learning objectives

By the end of this chapter, you should understand the following:

- What corporate finance and investment decisions involve.
- How financial management has evolved.
- The finance function and how it relates to its wider environment and to strategic planning.
- The central role of cash in business.
- The goal of shareholder wealth creation and how investors can encourage managers to adopt this goal.

1.1 INTRODUCTION

The objectives of Tesco and Unilever, summarised at the start, suggest that management has a clear idea of its purpose and key objectives. The mission is to deliver economic value to shareholders in the form of dividend and capital growth. These organisations understand the importance of meeting the requirements of the shareholders - the owners of the business who need to be rewarded for their investment risk. Their objectives, strategies and decisions are all directed towards creating value for them.

One of the challenges in any business is to make investments that consistently yield rates of return to shareholders in excess of the cost of financing those projects and better than those of the competitors. This text centres on that very issue: how can firms create value through sound investment decisions and financial strategies?

This chapter provides a broad picture of financial management and the fundamental role it plays in achieving financial objectives and operating successful businesses. First, we consider where financial management fits into the strategic planning process. This leads to an outline of the finance function and the role of the financial manager, and what objectives that person may follow. Central to the subject is the nature of these financial objectives and how they affect shareholders' interests. Finally, we introduce the underlying principles of finance, which are developed in later chapters.

Starting a business: Brownbake Ltd

Ken Brown, a recent business graduate, decides to set up his own small bakery business. He recognises that a clear business strategy is required, giving a broad thrust to be adopted in achieving his objectives. The main issues are market identification, competitor analysis and business formation. He identifies a suitable market with room for a new entrant and develops a range of bakery products that are expected to stand up well, in terms of price and quality, against the existing competition.

Brown and his wife become the directors of a newly formed limited company, Brownbake Ltd. This form of organisation has a number of advantages not found in a sole proprietorship or partnership:

- Limited liability. The financial liability of the owners is limited to the amount they have paid in. Should the company become insolvent, those with outstanding claims on the company cannot compel the owners to pay in further capital.
- Transferability of ownership. It is generally easier to sell shares in a company, particularly if it is listed on a stock market, than to sell all or part of a partnership or sole proprietorship.
- Permanence. A company has a legal identity quite separate from its owners. Its existence is unaffected by the sale of shares or death of a shareholder.
- Access to markets. The above benefits, together with the fact that companies enable large numbers of shareholders to participate, mean that companies can enjoy financial economies of scale, giving rise to greater choice and lower costs of financing the business.

Brown should have a clear idea of why the business exists and its financial and other objectives. He must now concentrate on how the business strategy is to be implemented. This requires careful planning of the decisions to be taken and their effect on the business. Planning requires answers to some important questions. What resources are required? Does the business require premises, equipment, vehicles and material to produce and deliver the product?

The key to industrial capitalism: limited liability

Shares, or 'equities', were first issued in the 16th century, by Europe's new joint-stock companies, led by the Muscovy Company, set up in London in 1553, to trade with Russia. Equity's popularity waxed and waned over the next 300 years or so, soaring with the South Sea and Mississippi bubbles, then slumping after both burst in 1720. Share-owning was mainly a gamble for the wealthy few, though by the early 19th century, in London, Amsterdam and New York, trading had moved from the coffee houses into specialised exchanges. Yet the key to the future was already there. In 1811, from America, came the first limited-liability law. In 1854, Britain, the world's leading economic power, introduced similar legislation.

The concept of limited liability, whereby the shareholders are not liable, in the last resort, for the debts of their company, can be traced back to the Romans. But it was rarely used,

most often granted only as a special favour to friends by those in power.

Before limited liability, shareholders risked going bust, even into a debtors' prison maybe, if their company did. Few would buy shares in a firm unless they knew its managers well and could monitor their activities, especially their borrowing, closely. Now, quite passive investors could afford to risk capital - but only what they chose - with entrepreneurs. This unlocked vast sums previously put in safe investments; it also freed new companies from the burden of fixed-interest debt. The way was open to finance the mounting capital needs of the new railways and factories that were to transform the world.

Source: From The key to industrial capitalism: limited liability by The Economist. Copyright © 31 December 1999. Reproduced by permission of The Econimist.

Once these issues have been addressed, an important further question is: how will such plans be funded? However sympathetic his bank manager, Brown will probably need to find other investors to carry a large part of the business risk. Eventually, these operating plans must be translated into financial plans, giving a clear indication of the investment required and the intended sources of finance. Brown will also need to establish an appropriate finance and accounting function, to keep himself informed of financial progress in achieving plans and to ensure that there is always sufficient cash to pay the bills and to implement plans. Such issues are the principal concern of financial management, which applies equally to small businesses like Brownbake Ltd and large multinational corporations like Tesco and Unilever.

1.2 THE FINANCE FUNCTION

In a well-organised business, each section should arrange its activities to maximise its contribution towards the attainment of corporate goals. The finance function is very sharply focused, its activities being specific to the financial aspects of management decisions. Figure 1.1 illustrates how the accounting and finance functions may be structured in a large company. This text focuses primarily on the roles of finance direc-

The task of those within the finance function is to plan, raise and use funds in an efficient manner to achieve corporate financial objectives. Two central activities are as

- 1 Providing the link between the business and the wider financial environment.
- 2 Investment and financial analysis and decision-making.

Link with financial environment

The finance function provides the link between the firm and the financial markets in which funds are raised and the company's shares and other financial instruments are traded. The financial manager, whether a corporate treasurer in a multinational

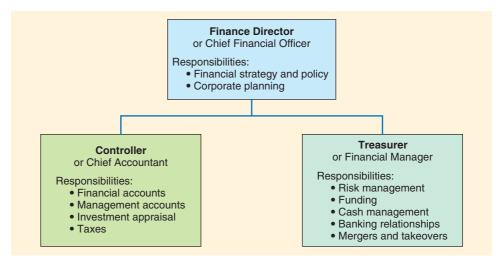


Figure 1.1 The finance function in a large organisation

company or the sole trader of a small business, acts as the vital link between financial markets and the firm. Corporate finance is therefore as much about understanding financial markets as it is about good financial management within the business. We examine financial markets in Chapter 2.

1.3 INVESTMENT AND FINANCIAL DECISIONS

Corporate finance is primarily concerned with investment and financing decisions and the interactions between them. These two broad areas lie at the heart of financial management theory and practice. Let us first be clear what we mean by these decisions.

The investment decision, sometimes referred to as the capital budgeting decision, is the decision to acquire assets. Most of these assets will be real assets employed within the business to produce goods or services to satisfy consumer demand. Real assets may be tangible (e.g. land and buildings, plant and equipment, and stocks) or intangible (e.g. patents, trademarks and 'know-how'). Sometimes a firm may invest in financial assets. Such investment does not form part of trading activity and may be in the form of short-term securities and deposits.

The basic problems relating to investments are as follows:

- 1 How much should the firm invest?
- 2 In which projects should the firm invest (fixed or current, tangible or intangible, real or financial)? Investment need not be purely internal. Acquisitions of other companies represent a form of external investment.

The *financing decision* addresses the problems of how much capital should be raised to fund the firm's operations (both existing and proposed), and what the best mix of financing is. In the same way that a firm can hold financial assets (e.g. investing in shares of other companies or lending to banks), it can also sell 'claims' on its own real assets, by issuing shares, raising loans, undertaking lease obligations, etc. A financial security, such as a share, gives the holder a claim on the future profits in the form of a dividend, while a bond (or loan) gives the holder a claim in the form of interest payable. Financing and investment decisions are therefore closely related.

real assets

Assets in the business (tangible or intangible)

Self-assessment activity 1.1

Take a look at the statement of financial position of Brownbake Ltd.

Assets employed	£
Machinery and equipment	15,000
Vehicles	8,000
Patents	12,000
Stocks	10,000
Debtors	3,000
Cash and bank deposit	4,000
	52,000
Liabilities and shareholders' funds	12,000
Trade creditors	8,000
Loans	32,000
Shareholders' equity	52,000

Identify the tangible real assets, intangible assets and financial assets. Who has financial claims on these assets?

(Answer in Appendix A)

1.4 CASH - THE LIFEBLOOD OF THE BUSINESS

Central to the whole of finance is the generation and management of cash. Figure 1.2 illustrates the flow of cash for a typical manufacturing business. Rather like the bloodstream in a living body, cash is viewed as the 'lifeblood' of the business, flowing to all essential parts of the corporate body. If, at any point, the cash fails to flow properly, a 'clot' occurs that can damage the business and, if not addressed in time, can prove fatal!

Good cash management therefore lies at the heart of a healthy business, and the major sources and uses of cash for a typical business are depicted in Figure 1.2.

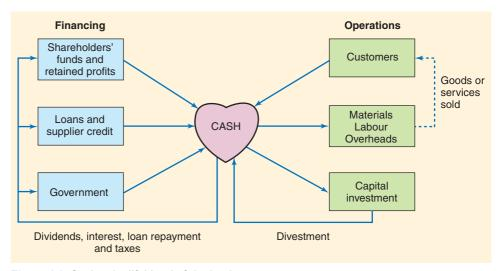


Figure 1.2 Cash - the lifeblood of the business

Sources and uses of cash

Shareholders' funds

shareholders' funds or equity capital

Money invested by shareholders and profits retained in the company

The largest proportion of long-term finance is usually provided by shareholders and is termed shareholders' funds or equity capital. By purchasing a portion of, or shares in, a company, almost anyone can become a shareholder with some degree of control over a company.

Ordinary share capital is the main source of new money from shareholders. The shareholders are entitled to participate in the business through voting in general meetings, and to receive dividends out of the company's profits. As owners of the business, the ordinary shareholders bear the greatest risk but enjoy the main fruits of success in the form of dividends and share price growth.

Retained profits

For an established business, the majority of equity funds will normally be internally generated from successful trading. Any profits remaining after deducting operating costs, interest payments, taxation and dividends are reinvested in the business (i.e. ploughed back) and regarded as part of the equity capital. As the business reinvests its cash surpluses, it grows and creates value for its owners. The purpose of the business is to do just that – create value for the owners.

Loan capital

Money lent to a business by third parties is termed **debt finance** or **loan capital**. Most companies borrow money on a long-term basis by issuing loan stocks (or corporate bonds). The terms of the loan will specify the amount of the loan, rate of interest and date of payment, redemption date and method of repayment. Loan stock carries a lower risk to the investor than equity capital and, hence, offers a lower return.

The finance manager will monitor the long-term financial structure by examining the relationship between loan capital, where interest and loan repayments are contractually obligatory, and ordinary share capital, where dividend payment is at the discretion of directors. This relationship is termed gearing (known in the United States as leverage).

gearing

Proportion of the total capital that is borrowed

debt finance/loan capital

Capital raised with an obli-

gation to pay interest and

repay principal

corporate bonds

Medium- to long-term

borrowing by a company

Government

Governments provide various financial incentives and grants to the business community. A major cash outflow for successful businesses will be taxation.

We now turn from longer-term sources of cash to the more regular cash flows from business operations as shown in Figure 1.2. Cash flows from operations comprise cash collected from customers less payments to suppliers for goods and services received, employees for wages and other benefits, and other operating expenses. The other major cash flow is long-term expenditure on capital investment.

1.5 THE EMERGENCE OF FINANCIAL MANAGEMENT

While aspects of finance, such as the use of compound interest in trading, can be traced back to the Old Babylonian period (c. 1800 BC), the emergence of financial management as a key business activity is a far more recent development. During the 20th century, financial management evolved from a peripheral to a central aspect of corporate life. This change was brought about largely through the need to respond to the changing economic climate.

With continuing industrialisation in the United Kingdom and much of Europe in the first quarter of the last century, the key financial issues centred on forming new businesses and raising capital for expansion and acquisitions.

As the focus of business activity moved from growth to survival during the depression of the 1930s, finance evolved by focusing more on business liquidity, reorganisation and insolvency.

Successive Companies Acts, Accounting Standards and corporate governance mechanisms have been designed to increase investors' confidence in published financial statements and financial markets. However, the US accounting scandals in 2002, involving such giants as Enron and Worldcom, have dented this confidence.

The 2007 credit crisis brought huge turmoil into the financial markets. This crisis continued to have significant repercussions for governments, businesses and individuals. The UK decision to leave the European Union in 2019 will have a significant impact on all aspects of industry and commerce, including finance and capital markets.

Recent years have seen the emergence of financial management as a major contributor to the analysis of investment and financing decisions. The subject continues to respond to external economic and technical developments:

- 1 Successive waves of merger activity over the past 40 years have increased our understanding of valuation and takeover tactics. With governments committed to freedom of markets and financial liberalisation, acquisitions, mega-mergers and management buy-outs have become a regular part of business life.
- 2 Technological progress in communications and the liberalisation of markets have led to the globalisation of business. Modern computer technology not only makes globalisation of finance possible, but also brings complex financial calculations and financial databases within easy reach of every manager.
- 3 Complexities in taxation and the enormous growth in new financial instruments for raising money and managing risk have made some aspects of financial management highly specialised.
- 4 Deregulation in the City is an attempt to make financial markets more efficient and competitive, although the lack of regulation in the banking sector was also judged a major factor in the 2007 banking crisis and has led to more stringent controls.
- 5 Greater awareness of the need to view all decision-making within a strategic framework is moving the focus away from purely technical to more strategic issues. For example, a good deal of corporate restructuring has taken place, breaking down large organisations into smaller, more strategically compatible businesses.

1.6 THE FINANCE DEPARTMENT IN THE FIRM

The organisational structure for the finance department will vary with company size and other factors. The board of directors is appointed by the shareholders of the company. Virtually all business organisations of any size are limited liability companies, thereby reducing the risk borne by shareholders and, for companies whose shares are listed on a stock exchange, giving investors a ready market for disposal of their holdings or for making further investment.

The financial manager can help in the attainment of corporate objectives in the following ways:

- 1 *Strategic investment and financing decisions.* The financial manager must raise the finance to fund growth and assist in the appraisal of key capital projects.
- 2 Dealing with the capital markets. The financial manager, as the intermediary between the markets and the company, must develop good links with the company's bankers and other major financiers and be aware of the appropriate sources of finance for corporate requirements.
- 3 *Managing exposure to risk*. The finance manager should ensure that exposure to adverse movements in interest and exchange rates is effectively managed. Various techniques for hedging (a term for reducing exposure to risk) are available.